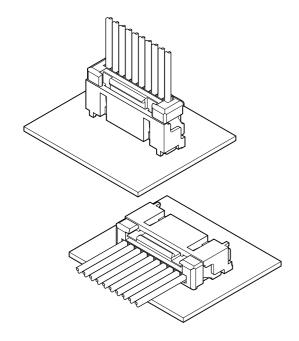


BV CONNECTOR

2.0mm pitch/Disconnectable Crimp style connectors



This PBV connector, which is mainly used for connecting PCB of flat television, is a crimping type connector and is designed to have a secure locking structure and a sucking area.

- Secure locking structure
- Sucking area on header
- High reliability contact

Specifications -

- Current rating: 3 A AC, DC (AWG #22)
- Voltage rating: 100 V AC, DC
- Temperature range: -25°C to +85°C
 - (including temperature rise in applying
 - electrical current)
- Contact resistance: Initial value/ 10 m Ω max.
 - After environmental tests/ 20 m Ω max.
- Insulation resistance: Initial/ 1,000 M Ω min.
- Withstanding voltage: 800 VAC/minute
- Applicable wire: Conductor size/ AWG#28 to #22
 - insulation O.D./ 0.9 to 1.5 mm
- * Refer to "General Instruction and Notice when using Terminals and Connectors" at the end of this catalog.
- * Contact JST for details.
- * Compliant with RoHS.

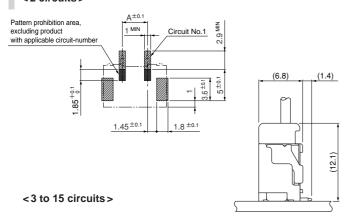
Standards -


Recognized E 60389

PC board layout and Assembly layout

Top entry type

<2 circuits>

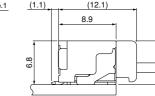




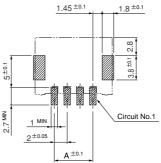
-85 1.45^{±0.1} $1.8^{\pm0.1}$

Side entry type <2 circuits >

 $1.8^{\pm0.1}$ $1.45^{\pm0.1}$ 2.8 Circuit No.1



<3 to 15 circuits>

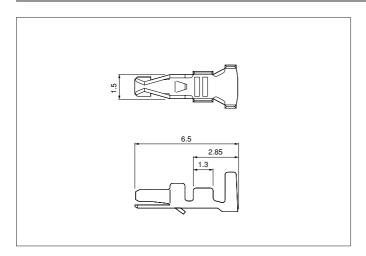


Note: 1. The above figure is the figure viewed from the connector mounting side.

2. Tolerances are non-cumulative: ±0.03 mm for all centers. The dimensions above should serve as a guideline. Contact JST for details.

PBV CONNECTOR

Contact



Model No.	Applicable wire		Insulation O.D.	Q'ty/reel	
wodel No.	mm²	AWG#	(mm)	Q ty/reer	
SPHD-001T-P0.5	0.13~0.33	26~22	1.0~1.5	8,000	
SPHD-002T-P0.5	0.08~0.21	28~24	0.9~1.5	8,000	

Material and Finish

Phosphor bronze, tin-plated (reflow treatment)

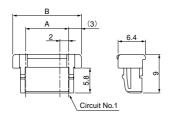
RoHS compliance

	Contact	Crimping	Applicator				
		machine	Crimp applicator	Dies	Crimp applicator with dies		
	SPHD-001T-P0.5		MKS-L-10	MK/SPHD-001-05	APLMK SPHD001-05		
3PHD-0011-P0.	AP-K2N	*MKS-SC-10	SC/SPHD-001-05	APLSC SPHD001-05			
	SPHD-002T-P0.5		MKS-L-10	MK/SPHD-002-05	APLMK SPHD002-05		
_			*MKS-SC-10	SC/SPHD-002-05	APLSC SPHD002-05		

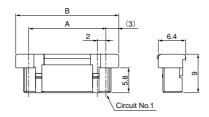
Note: *Strip-crimp applicator

Housing

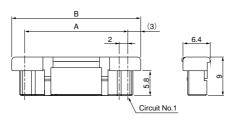
<3 (2 circuits in common use) to 8 circuits>



<9 to 12 circuits>



<13 to 15 circuits >



Circuits	Model No.	Dimensio	Q'ty/	
		Α	В	bag
*3	PBVP-03V-S	4.0	10.0	2,000
4	PBVP-04V-S	6.0	12.0	2,000
6	PBVP-06V-S	10.0	16.0	1,000
8	PBVP-08V-S	14.0	20.0	1,000
10	PBVP-10V-S	18.0	24.0	1,000
12	PBVP-12V-S	22.0	28.0	500
15	PBVP-15V-S	28.0	34.0	500

Material

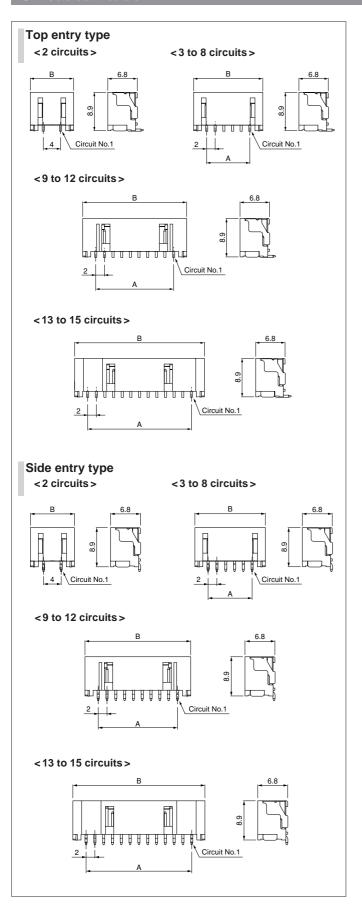
PA 66, UL94V-0, natural (white)

RoHS compliance

Note*: 2 circuits in common use.

PBV CONNECTOR

Shrouded header



	N4 1	D: ' ()		011 / 1		
Circuits	Model No.		Dimensions (mm)		Q'ty/reel	
	Top entry type	Side entry type	Α	В	Top type	Side type
*2	BM02(4.0)B-PBVSS-TF	SM02(4.0)B-PBVSS-TB	4.0	10.0	700	800
3	BM03B-PBVSS-TF	SM03B-PBVSS-TB	4.0	10.0	700	800
4	BM04B-PBVSS-TF	SM04B-PBVSS-TB	6.0	12.0	700	800
6	BM06B-PBVSS-TF	SM06B-PBVSS-TB	10.0	16.0	700	800
8	BM08B-PBVSS-TF	SM08B-PBVSS-TB	14.0	20.0	700	800
10	BM10B-PBVSS-TF	SM10B-PBVSS-TB	18.0	24.0	700	800
12	BM12B-PBVSS-TF	SM12B-PBVSS-TB	22.0	28.0	700	800
15	BM15B-PBVSS-TF	SM15B-PBVSS-TB	28.0	34.0	700	800

Material and Finish

Post: Copper alloy, copper-undercoated, tin-plated (reflow treatment)
Wafer: Polyamide resin, UL94V-0, natural (ivory)
Reinforcement: Copper alloy, copper-undercoated, tin-plated (reflow treatment)

RoHS compliance This product displays (LF)(SN) on a label.

Note: 1. These products listed above are supplied on embossed-tape.

2. *2 circuits product: Removing center pin from 3 circuits product