
Disconnectable Crimp style connectors



This reliable, low cost connector is suited for bringing power to printed circuit boards in office automation equipment. A major application has been in secondary power supply circuits of floppy disk drives.



### Anti-misinsertion feature

The plug and header are polarized, thus preventing misinsertion of the connector.

# Self-locking housing clamp

The self-locking housing clamp for the header ensures easy handling and sturdy mounting.

# • Two kinds of headers (Side entry type)

Type A and B headers are available to match the mounting direction of your printed circuit boards.

# • Two-wire crimp style contact

Two-wire crimp contacts which facilitate branch connections and internal jumpering are available.



• Current rating: 7A AC, DC (AWG #18)

• Voltage rating: 250V AC, DC

• Temperature range: -25°C to +90°C

(including temperature rise in applying

electrical current)

• Contact resistance: Initial value/10m  $\Omega$  max.

After environmental testing/20m  $\Omega$  max.

• Insulation resistance: 1,000M  $\Omega$  min. • Withstanding voltage: 1,500V AC/minute

Applicable wire: AWG #22 to #18

• Applicable PC board thickness: 1.6mm

• Number of circuits: 4

\* RoHS compliant products are published.

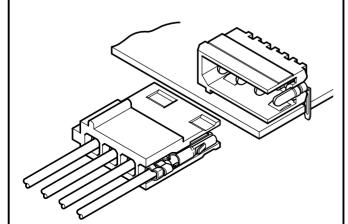
\* Refer to "General Instruction and Notice when using Terminals and Connectors" at the end of this catalog.

\* Contact JST for details.

# Standards -

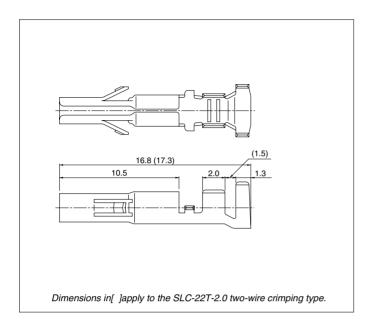
Recognized E60389

⊕ Certified LR20812



# LC CONNECTOR

# Contact -



# One-wire crimping type

		OII /			
Model No.	mm²	AWG # Insulation O.D. (mm)		Q'ty / reel	
SLC-21T-2.0	0.33 to 0.75	22 to 18	1.7 to 2.1	4,000	

# Material and Finish

Brass, tin-plated (reflow treatment)

# RoHS compliance

# Two-wire crimping type

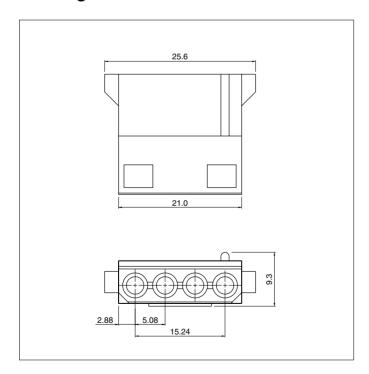
Model No.	Combination of applicable wires UL1007 AWG #	Q'ty / reel
SLC-22T-2.0	20+20, 20+18, 18+18	3,000

Material and Finish

Brass, tin-plated (reflow treatment)

### RoHS compliance

# Housing -



Model No.	Q'ty / box			
LCP-04	500			
Material				

PA 6, UL94V-0, natural (white)

# RoHS compliance

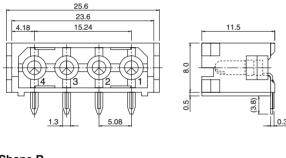
# LC CONNECTOR

# Shrouded header -

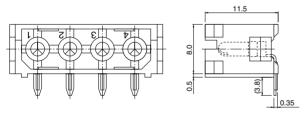
# 25.6 23.6 4.18 15.24 11.5 (4.7)

# Side entry type

# Shape A



# Shape B



# Top entry type

Model No.	Q'ty / box		
LC-04T	100		

# Material and Finish

Contact: Brass, tin-plated (reflow treatment) Housing: PA 66, UL94V-0, natural (white)

RoHS compliance

# Side entry type

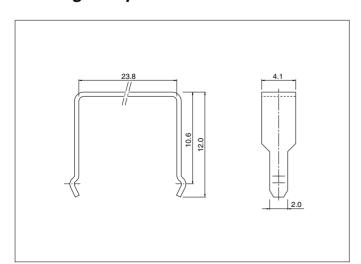
Shape	Model No.	Q'ty / box	
Α	LC-04A	100	
В	LC-04B		

### Material and Finish

Contact: Brass, tin-plated (reflow treatment) Housing: PA 66, UL94V-0, natural (white)

### RoHS compliance

# Housing clamp

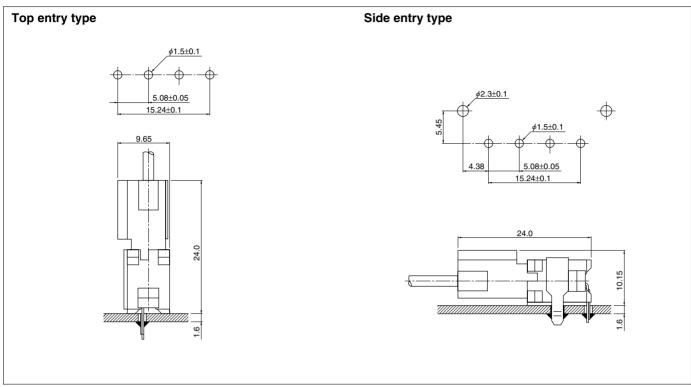


Model No.	Q'ty / box			
LCC-04	500			
Material and Finish				

Brass, tin-plated (reflow treatment)

RoHS compliance

# PC board layout (viewed from component side) and Assembly layout -



- Note:
  1. Tolerances are non-cumulative: ±0.05mm for all centers.
- 2. Hole dimensions differ according to the kind of PC board and piercing method. The dimensions above should serve as a guideline. Contact JST for details.

# Crimping machine, Applicator

Contact	Crimping machine	Crimp applicator	Dies	Crimp applicator with dies
SLC-21T-2.0	AP-K2N	MKS-L	MK/SLC-21-20	APLMK SLC21-20
	/	_	_	_

Contact	Crimping machine	Crimp applicator	Dies	Crimp applicator with dies
SLC-22T-2.0	AP-K2N	MKS-L	MK/SLC-22-20	APLMK SLC22-20
010 11: 1:0	7.1 1.2.1	ı	-	_