

DEUTSCH | DEUTSCH DRC

TE Internal #: DRC26-50S04 Housing for Female Terminals, Wire-to-Wire, 50 Position, .174 in [4.42 mm] Centerline, Sealable, Black, Wire & Cable, Signal, DEUTSCH DRC

View on TE.com >



Connectors > Automotive Connectors > Connector Housings > DEUTSCH DRC HOUSINGS



Connector & Housing Type: Housing for Female Terminals

Mating Pin Diameter: 1.02 mm [.04 in]

Connector System: Wire-to-Wire

Number of Positions: 50

Centerline (Pitch): 4.42 mm [.174 in]

All DEUTSCH DRC HOUSINGS (112)

Features

Product Type Features

Connector & Housing Shape

Connector & Housing Type

Rectangular

Housing for Female Terminals

| Connector System | Wire-to-Wire | |
|-----------------------------------|------------------|--|
| Sealable | Yes | |
| Hybrid Connector | No | |
| Primary Locking Feature | Contact Retainer | |
| Connector & Contact Terminates To | Wire & Cable | |
| Configuration Features | | |
| Number of Positions | 50 | |
| Number of Rows | 5 | |
| Electrical Characteristics | | |
| Operating Voltage | 250 VAC | |
| Nominal Voltage Architecture | 24 V, 48 V | |
| Body Features | | |
| Cable Exit Angle | 180° | |
| Body Material | PAGF | |
| Primary Product Color | Black | |

& For support call+1 800 522 6752

Housing for Female Terminals, Wire-to-Wire, 50 Position, .174 in [4.42 mm] Centerline, Sealable, Black, Wire & Cable, Signal, DEUTSCH DRC



| Connector Code | 04 |
|--|------------------------------------|
| Contact Features | |
| Contact Size | Size 20 |
| Contact Type | Socket |
| Mating Pin Diameter | 1.02 mm[.04 in] |
| Contact Current Rating (Max) | 7.5 A |
| Mechanical Attachment | |
| Mounting Feature | Without |
| Terminal Position Assurance | No |
| Strain Relief | With |
| Mating Alignment Type | Keyed |
| Mating Alignment | With |
| Connector Mounting Type | Cable Mount (Free-Hanging) |
| Housing Features | |
| Centerline (Pitch) | 4.42 mm[.174 in] |
| Dimensions | |
| Product Width | 68.58 mm[2.7 in] |
| Product Length | 32.36 mm[1.274 in] |
| Product Height | 36.45 mm[1.435 in] |
| Row-to-Row Spacing | 4.42 mm[.174 in] |
| Accepts Wire Insulation Diameter Range | 1.02 – 2.41 mm[.04 – .095 in] |
| Jsage Conditions | |
| Operating Temperature (Max) | 125 °C[257 °F] |
| Operating Temperature Range | -55 – 125 °C[-67 – 257 °F] |
| Operation/Application | |
| Circuit Application | Signal |
| ndustry Standards | |
| Agency/Standard | SAE J2030 |
| Degree of Protection | Not Tested |
| UL Flammability Rating | 20mm Flame Test per Standard UL-94 |
| | |

Housing for Female Terminals, Wire-to-Wire, 50 Position, .174 in [4.42 mm] Centerline, Sealable, Black, Wire & Cable, Signal, DEUTSCH DRC



| Packaging Quantity | 125 |
|--------------------------------------|-----|
| Packaging Method | Box |
| Other | |
| Serviceable | Yes |
| Connector Position Assurance Capable | No |

Product Compliance

For compliance documentation, visit the product page on TE.com>

| EU RoHS Directive 2011/65/EU | Compliant | |
|---|---|--|
| EU ELV Directive 2000/53/EC | Compliant | |
| China RoHS 2 Directive MIIT Order No 32, 2016 | No Restricted Materials Above Threshold | |
| EU REACH Regulation (EC) No. 1907/2006 | Current ECHA Candidate List: JUNE 2022 (224) Candidate List Declared Against: JUNE 2022 (224) Does not contain REACH SVHC | |
| Halogen Content | Not Low Halogen - contains Br or Cl > 900 ppm. | |
| Solder Process Capability | Not reviewed for solder process capability | |

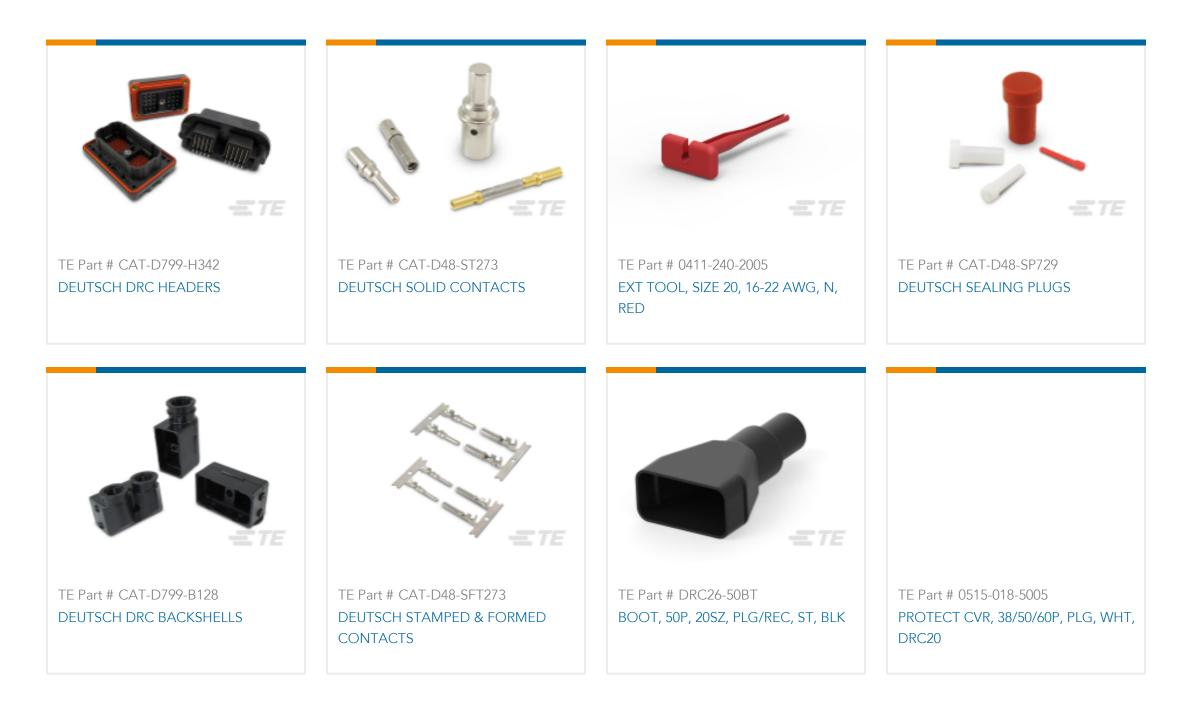
Product Compliance Disclaimer

This information is provided based on reasonable inquiry of our suppliers and represents our current actual knowledge based on the information they provided. This information is subject to change. The part numbers that TE has identified as EU RoHS compliant have a maximum concentration of 0.1% by weight in homogenous materials for lead, hexavalent chromium, mercury, PBB, PBDE, DBP, BBP, DEHP, DIBP, and 0.01% for cadmium, or qualify for an exemption to these limits as defined in the Annexes of Directive 2011/65/EU (RoHS2). Finished electrical and electronic equipment products will be CE marked as required by Directive 2011/65/EU. Components may not be CE marked. Additionally, the part numbers that TE has identified as EU ELV compliant have a maximum concentration of 0.1% by weight in homogenous materials for lead, hexavalent chromium, and mercury, and 0.01% for cadmium, or qualify for an exemption to these limits as defined in the Annexes of Directive 2000/53/EC (ELV). Regarding the REACH Regulation, the information TE provides on SVHC in articles for this part number is based on the latest European Chemicals Agency (ECHA) 'Guidance on requirements for substances in articles' posted at this URL: https://echa.europa.eu/guidance-documents/guidance-on-reach


Compatible Parts

Housing for Female Terminals, Wire-to-Wire, 50 Position, .174 in [4.42 mm] Centerline, Sealable, Black, Wire & Cable, Signal, DEUTSCH DRC





Also in the Series DEUTSCH DRC





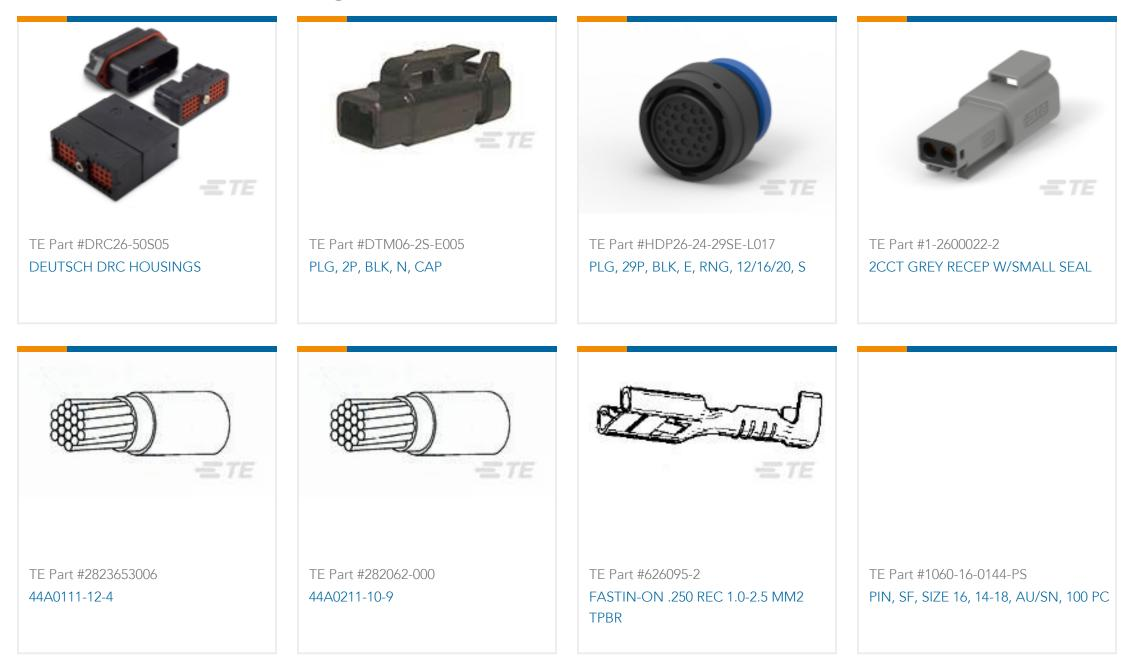




PCB Headers & Receptacles(41)

| Automotive Connector Caps & Covers | Automotive Housings(112) | Insertion & Extraction Tools(7) |
|------------------------------------|--------------------------|---------------------------------|
| (9) | | |
| | | |

Customers Also Bought



Housing for Female Terminals, Wire-to-Wire, 50 Position, .174 in [4.42 mm] Centerline, Sealable, Black, Wire & Cable, Signal, DEUTSCH DRC



TE Part #1989581-1 SPECIAL MICRO TIMER REC.

Documents

CAD Files

3D PDF

3D

Customer View Model

ENG_CVM_CVM_DRC26-50S04_99_c-drc26-50s04-99.2d_dxf.zip

English

Customer View Model

ENG_CVM_CVM_DRC26-50S04_99_c-drc26-50s04-99.3d_igs.zip

English

Customer View Model

ENG_CVM_CVM_DRC26-50S04_99_c-drc26-50s04-99.3d_stp.zip

English

By downloading the CAD file I accept and agree to the Terms and Conditions of use

Datasheets & Catalog Pages

ICT Terminals and Connectors Catalogue

English

Product Specifications Product Specification

English

Product Environmental Compliance

Product Compliance

English

Product Compliance

English

Agency Approvals

UL Report

English