


Substrate Twin (Pair) Cable Swing-Lock Connector for Low-Profile Power Source

DF57 Series



■Features

1.Reinforced lock structure with swing lock

A swing-lock structure, featuring our own unique connection method, reinforces the lock structure of the electric cable side, with a structure resistant to tough electric cable routing and disengagement of cables under load.

In addition, the connection surface has a guide insertion to facilitate insertability (patent pending)

When connecting, the header connector secures the molded-lance. Play of molded lance is prevented for added strength.

3. Highly reliable contact structure

Despite the low-profile design, with a stacking height of 1.4mm, an effective mating length of 0.42mm is achieved. The structure features two-point contact terminal geometry with high contact reliability.

4. Solder wicking prevention

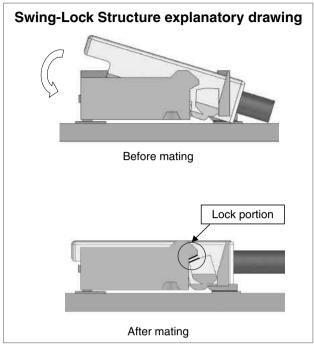
The integral molding eliminates any gap between the terminals and case to prevent solder wicking.

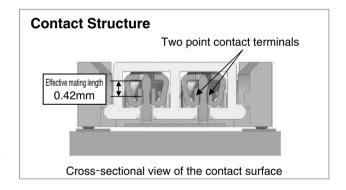
5. Case disengagement prevention

Reinforcing hardware (metal fittings) are integrated in the molding, which help prevent the case from disengaging with the terminals due to tough electric cable routing and load.

6.Cost countermeasure

Terminals and metal fittings are collectively integrated into the molding to reduce assembly cost.





■Specifications

Rating	Current rating	AWG28 AWG30	2pos. 2.5A 1.5A	3pos. 2.0A 1.5A	Operating temperature range -35°C to 85°C (Note 1) Operating humidity range 20% to 80%
	Voltage rating	50V AC/DC			Storage temperature range -10°C to 60°C (Note 2) Storage humidity range 40% to 70% (Note 2)

Item	Specification	Conditions
1.Insulation resistance	1,000 MΩ min.	100 V DC
2.Withstanding voltage	No flashover or insulation breakdown	500 V AC / 1 minute
3.Contact resistance	10 mΩ max.	20 mV max., at 1 mA.
4.Vibration	No electrical discontinuity of 1 μ s or longer No damage, cracks or parts dislocation.	Frequency: 10 to 55 Hz, single amplitude of 0.75 mm, 10 cycles, 3 direction
5.Shock	No electrical discontinuity of 1 μ s or longer No damage, cracks or parts dislocation.	Acceleration of 490 m/s², 11 ms duration, sine half-wave, 3 cycles in each of the 3 axis
6.Humidity	Contact resistance: $20 \text{ m}\Omega$ max., No damage, Insertion resistance: $500\text{M}\Omega$ min. cracks or parts dislocation.	96 hours at of 40 \pm 2°C, and humidity of 90 to 95%
7.Temperature cycle	Contact resistance: 20 mΩ max., Insulation resistance: 500 MΩ min. No damage, cracks or parts dislocation.	-55° C → 5 to 35° C → 85° C → 5 to 35° C Times: 30 min. → 3 min. → 2 min. to 3 min. → 30 min. → 2 min. to 3 min. 5 cycles
8.Durability	Contact resistance: 20 mΩ max., No damage, cracks or parts dislocation.	30 cycles
9.Resistance to soldering heat	No deformation of components affecting performance	Reflow: At the recommended temperature profile Manual soldering: 350°C for 3 seconds

- Note 1. Includes temperature rise caused by current flow.
- Note 2. The term "storage" refers to products stored for a long period prior to mounting and use. The operating temperature and humidity range covers the non-conducting condition of installed connectors in storage, shipment or during transportation.
- Note 3. Information contained in this catalog represents general requirements for this Series. Contact us for the drawings and specifications for a specific part number shown.

■Material

Product	Part	Material	Finish	Remarks
Hondor	Insulator	LCP Color:Black		UL94V-0
Header	Contacts	Brass	Tin Plated	
Crimp socket	Insulator	PBT	Color:White	UL94V-0
Crimp contacts	Contacts	Phosphor bronze	Tin Plated	

■Ordering information

●Header

$$\frac{\mathsf{DF}}{\bullet} \; \frac{57}{\circ} \; - \; \frac{*}{\circ} \; \frac{\mathsf{P}}{\circ} \; - \; \frac{1.2}{\circ} \; \frac{\mathsf{V}}{\circ}$$

Series name : DF	Contact pitch:1.2mm
2 Series No. : 57	Termination section
3 Number of contacts:2, 3, 4, 5, 6	V:Straight SMT
Connector type P:Plug	

●Crimp socket


$$\frac{DF}{0} \frac{57}{2} - \frac{*}{3} \frac{S}{4} - \frac{1.2}{5} \frac{C}{6}$$

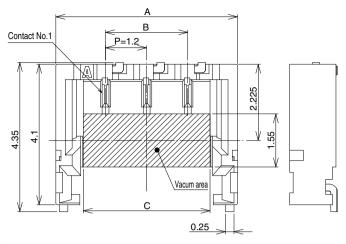
Series name : DF	Contact pitch:1.2mm
② Series No. : 57	Termination section
Number of contacts:2, 3, 4, 5, 6	C:Crimp
Connector type S: Crimp socket	

●Contacts

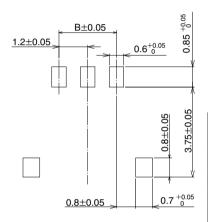
A susting the second section	A De alvanian	l
Applicable conductor	2 Packaging	ĺ
2830: AWG# 28 to AWG# 30	SCF: Female crimp contact / reel	ĺ

■Header(SMT)





■Recommended PCB mounting pattern(Thickness: 1.0mm)



[Specification number]

(21):Tin plated, Embossed tape packaging (5,000 pieces per reel)

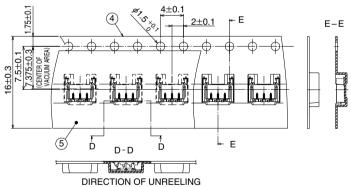
Unit: mm

Part Number	CL No.	Number of contacts	Α	В	С
DF57-2P-1.2V(21)	666-0002-7-21	2	4.1	1.2	2.5
DF57-3P-1.2V(21)	666-0003-0-21	3	5.3	2.4	3.7
DF57-4P-1.2V(21)	666-0004-2-21	4	6.5	3.6	4.9
DF57-5P-1.2V(21)	666-0010-5-21	5	7.7	4.8	6.1
DF57-6P-1.2V(21)	666-0011-8-21	6	8.9	6.0	7.3

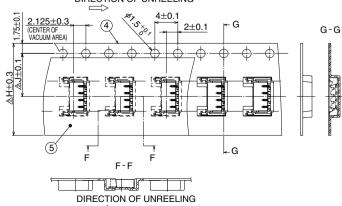
Note: Embossed tape reel packaging (5,000 pieces/reel).

Packaging Specification


■DF57-2P-1.2V(21) DF57-3P-1.2V(21)

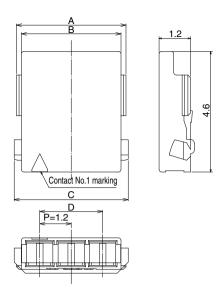


■DF57-4P-1.2V(21) DF57-5P-1.2V(21) DF57-6P-1.2V(21)



■Crimp socket





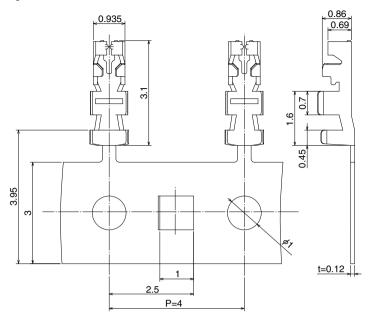
Unit: mm

Part Number	CL No.	Number of contacts	Α	В	С	D
DF57-2S-1.2C	666-0005-5-00	2	2.98	2.6	3.15	1.2
DF57-3S-1.2C	666-0006-8-00	3	4.18	3.8	4.35	2.4
DF57-4S-1.2C	666-0007-0-00	4	5.38	5.0	5.55	3.6
DF57-5S-1.2C	666-0008-3-00	5	6.58	6.2	6.75	4.8
DF57-6S-1.2C	666-0009-6-00	6	7.78	7.4	7.95	6.0

[Packaging Specification] Blank:1,000 pcs. per bag

Note 1.The quantity is delivered per bag (1,000 pcs.). If needed, please select and order the products per bag.

■Crimp contact



Part Number	CL No.	Packaging	Quantity	Finish
DF57-2830SCF	666-0001-4-00	Reel	40,000	Tin plated

[Packaging Specification]
Blank:Embossed tape packaging
(40,000 pieces per reel)

Note:Embossed tape reel packaging (40,000 pieces/reel). Order by number of reels.

● Applicable wire (Tin plated annealed copper wire)

Wire size (Stranded wire conductor)	Jacket outer diameter		
AWG28(7 / 0.127mm)	0.58mm		
AWG30(7 / 0.102mm)	0.56mm		

Note: When using other than the recommended wire, contact your nearest Hirose sales representative.

●Recommended cable UL1571(Thin wire)

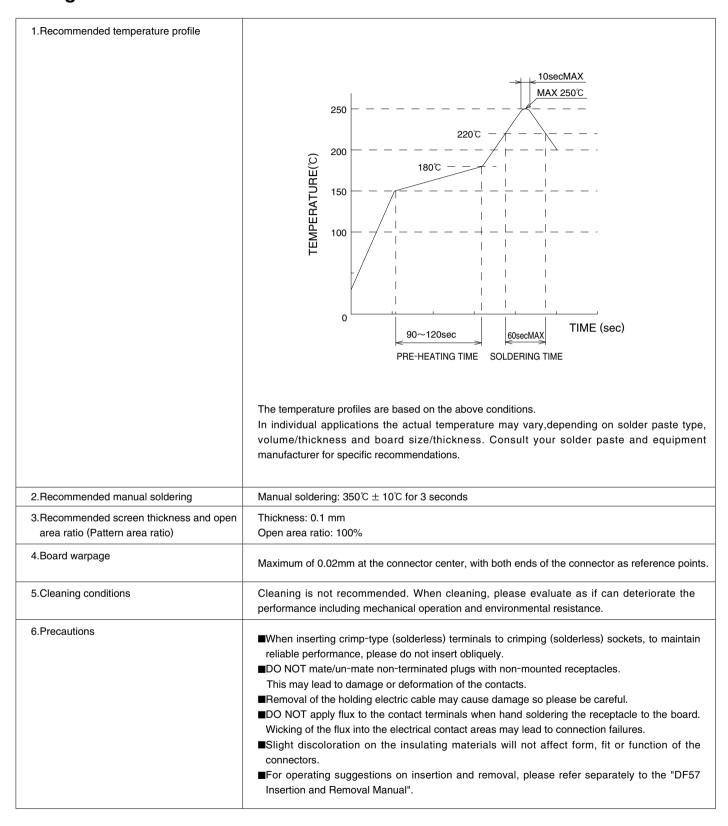
●Strip length 1.0 to 1.4mm

■Tools

Туре	Part Number	CL No.	Applicable contact
Applicator	AP105-DF57-2830S	CL901-4618-5-00	DF57-2830SCF
Press	CM-105	CL901-0005-4-00	
Hand crimping tool	HT305/DF57-2830S	Under development	DF57-2830SCF
Contact extraction tool	DF-C-PO(B)	CL550-0179-2-00	DF57-2830SCF

Note: If any trouble has occurred due to tools other than the designated tool, Hirose bears no respoisibility for any trouble.

■Usage Recommendations



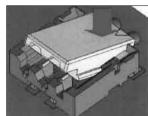
7. Insertion and removal operation method

Mating

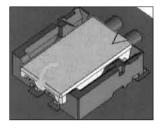
① Determine position, fitting the external form



② Insert the cable side

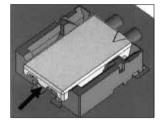


3 Push the contact portion side

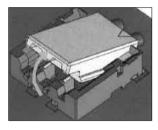


Un-mating

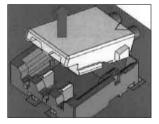
① Engage lever



2 Pull up and release the simple lock



③ The reinforced lock is also released and the un-mating is complete





HIROSE ELECTRIC CO.,LTD.

5-23,OSAKI 5-CHOME,SHINAGAWA-KU,TOKYO 141-8587,JAPAN PHONE: 81-3-3491-5300, FAX: 81-3-3495-5230 http://www.hirose.com

http://www.hirose-connectors.com

List of Cable Assembly House for DF57 Series

地域	対応メーカー / 代理店	住所	連絡先	ホームページアドレス
Region	Assy House/Distributer	Address	Contact	HP
	東神電工株式会社〒211-0006 神奈川県川崎市中原区丸子通 2-447TEL:044-738-2221 FAX:044-738-2248TOSHIN-DENKO CO.,LTD.2-447, Marukodori, Nakahara-ku, Kawasaki, KanagawaFAX:044-738-2248		http://www.toshindenko.co.jp/	
日本	桜総業株式会社 Sakura Sogyo Co.,Ltd.	〒230-0001 神奈川県横浜市鶴見区矢向 4-30-16 4-30-16, Yakou, Tsurumi- Ku,Yokohama, Kanagawa	TEL:045-585-1424 FAX:045-585-1425	http://www.sakura-sohgyo.co.jp/
Japan	株式会社 マルニックス Marunix Co.,Ltd.	〒343-0011 埼玉県越谷市増林6794-2 6794-2, Masubayashi, Koshigaya, Saitama	TEL:048-965-0200 FAX:048-965-2327	http://www.marunix.co.jp
	大平電機株式会社 TAIHEI ELECTRIC CO.,LTD	〒221-0825 神奈川県横浜市神奈川区反町 2-15-6 2-15-6, Tanmashi, Kanagawa- Ku, Yokohama, Kanagawa	TEL:045-322-5055 FAX:045-322-5057	http://www.taiheidenki-kk.co.jp/
	育達電子朌份有限公司 IIDA ERECTRONICS CO.,LTD	4F, No.258, Nan King E. Rd., Sec.3 Taipei, Taiwan	TEL:+886-2-2509-7866 FAX:+886-2-2509-7808	http://www.iida.com.tw
台湾 Taiwan	SINBON Electronics Co., Ltd	4F-13, No.79, Sec.1, Hsin Tai Wu Rd., Hsi-Chih, Taipei Hsien 221, Taiwan	TEL:+886-2-2698-9999 FAX:+886-2-2698-1274	http://www.sinbon.com/
	台廣電子股份有限公司 HIROSE ELECTRIC CO.,LTD.	〒103 8F, No.87, Zhengzhou Rd., Taipei, Taiwan	TEL:886-2-2555-7377 FAX:886-2-2555-7350	http://www.hirose-taiwan.com.tw/

