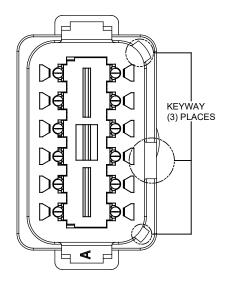
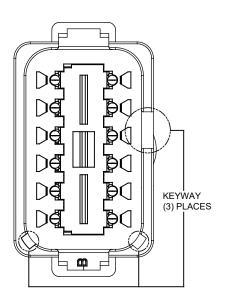
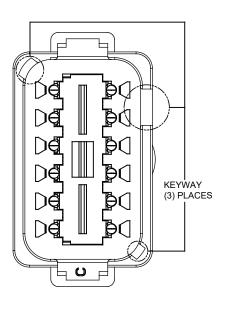


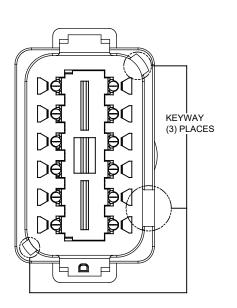
REVISIONS								
REV	ECO	DESCRIPTION	DATE	BY	APPR			
A1	-	RELEASE NEW DRAWING	11APR18	ROOKIE	TOMMY			

P/N AT04-12PA-P075 KEY-A CONFIGURATION STANDARD COLOR: GREY P/N AT04-12PB-P075 KEY-B CONFIGURATION STANDARD COLOR: BLACK P/N AT04-12PC-P075 KEY-C CONFIGURATION STANDARD COLOR: GREEN P/N AT04-12PD-P075 KEY-D CONFIGURATION STANDARD COLOR: BROWN









	PART NUMBER		DESCRIPTION				
QUANTITY		MATERIALS LIST					
	UNLESS OTHERWISE SPECIFIED 1) All dimensions are in metric(mm).		SIGNATURES DATE		Amphenol		
2) Tolerances are a	Fractions ±1/64 Angles ±1*	DRAWN: ROOKIE	11APR18	Amphenoi			
2 PL DEC ±0.15 3 PL DEC ±0.08		CHECKED: ORION	11APR18	Sine Systems - www.amphenol-sine.com 44724 Morley Drive			
3) Note reference		ENGINEER:					
MATERIAL SPECIFICA	TIONS:	APPROVAL: TOMMY	11APR18	Clinton Township, MI 48036			
		CUSTOMER:		AT 12WAY RECEPTACLE			
		THIS DRAWING IS SUPPLIED FOR INFORMATION ONLY, DESIGN FEATURES.		(3)4 PIN BUSBAR-NICKEL PLATED			
PROCESS SPECIFICATIONS:				B C-	AT04-12PX-P075	A1	
NEXT ASS'Y:	MANUFACTURING VARIAT		TIONS.	SCALE: NONE	sheet 2 оғ	2	

AT04-12PX-P075

AT 12WAY RECEPTACLE,(3)4 PIN BUSBAR-NICKEL PLATED

N: A1 SH: 2 1

ITEM ~