

#### AMP | AMPSEAL 16

TE Internal #: 776533-1 Housing for Female Terminals, Wire-to-Wire, 12 Position, .177 in [4.5 mm] Centerline, Sealable, Red, Cable Mount (Free-Hanging), AMPSEAL 16

#### View on TE.com >



Connectors > Automotive Connectors > Connector Housings > AMPSEAL 16 HOUSINGS



Connector & Housing Type: Housing for Female Terminals

Mating Pin Diameter: 1.5 mm [.059 in ]

Connector System: Wire-to-Wire

Number of Positions: 12

Centerline (Pitch): 4.5 mm [.177 in ]

All AMPSEAL 16 HOUSINGS (226)

#### Features

#### Product Type Features

Connector & Housing Shape

#### Rectangular

Connector & Housing Type	Housing for Female Terminals
Connector System	Wire-to-Wire
Sealable	Yes
Hybrid Connector	No
Primary Locking Feature	Integrated in Housing
Configuration Features	
Number of Positions	12
Number of Rows	2
Electrical Characteristics	
Operating Voltage	250 VDC
Nominal Voltage Architecture	12 V, 24 V, 42 V, 48 V, 80 V, 90 V, 125 V, 240 V
Body Features	
Cable Exit Angle	180°
Body Material	PBT GF

Housing for Female Terminals, Wire-to-Wire, 12 Position, .177 in [4.5 mm] Centerline, Sealable, Red, Cable Mount (Free-Hanging), AMPSEAL 16



Drive en « Dreedwet Celen	Deal				
Primary Product Color	Red				
Connector Code	1				
Contact Features					
Contact Size	Size 16				
Contact Type	Socket				
Mating Pin Diameter	1.5 mm[.059 in]				
Contact Current Rating (Max)	13 A				
Mechanical Attachment					
Mounting Feature	Without				
Terminal Position Assurance	Yes				
Strain Relief	Add By Accessory				
Mating Alignment Type	Keyed				
Mating Alignment	With				
Connector Mounting Type	Cable Mount (Free-Hanging)				
Housing Features					
Centerline (Pitch)	4.5 mm[.177 in]				

#### Dimensions

Product Width	36.8 mm[1.449 in]		
Product Length	38.33 mm[1.509 in] 31.5 mm[1.24 in]		
Product Height			
Row-to-Row Spacing	5.3 mm[.209 in]		
Usage Conditions			
Operating Temperature (Max)	70 °C, 75 °C, 80 °C, 85 °C, 90 °C, 100 °C, 105 °C, 110 °C, 120 °C, 125 °C[158 °F][167 ° F][176 °F][185 °F][194 °F][212 °F][221 °F][230 °F][248 °F][257 °F]		
Operating Temperature Range	-40 – 125 °C[-40 – 257 °F]		
Industry Standards			
Industry Standards Degree of Protection	IP67		
Degree of Protection	IP67		
Degree of Protection UL Flammability Rating	IP67		

Housing for Female Terminals, Wire-to-Wire, 12 Position, .177 in [4.5 mm] Centerline, Sealable, Red, Cable Mount (Free-Hanging), AMPSEAL 16



#### Other

Serviceable	Yes
Connector Position Assurance Capable	Yes

## **Product Compliance**

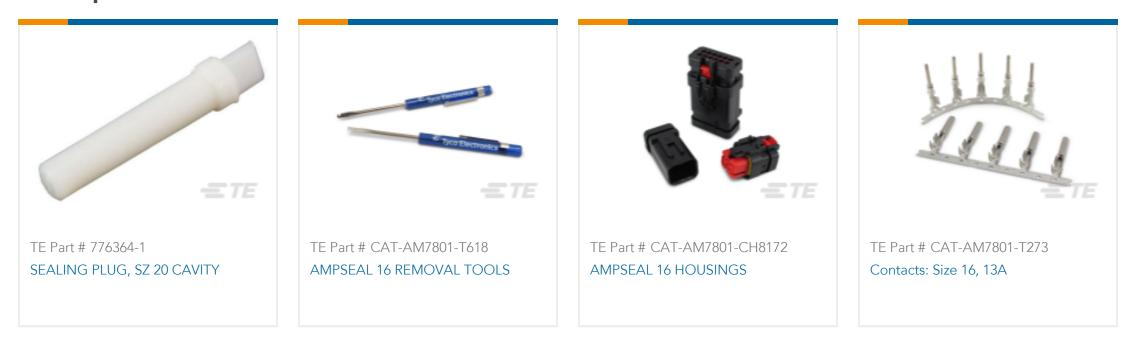
For compliance documentation, visit the product page on TE.com>

EU RoHS Directive 2011/65/EU	Compliant Compliant		
EU ELV Directive 2000/53/EC			
China RoHS 2 Directive MIIT Order No 32, 2016	No Restricted Materials Above Threshold		
EU REACH Regulation (EC) No. 1907/2006	Current ECHA Candidate List: JUNE 2022 (224) Candidate List Declared Against: JUNE 2022 (224) Does not contain REACH SVHC		
Halogen Content	Low Halogen - Br, Cl, F, I < 900 ppm per homogenous material. Also BFR/CFR/PVC Free		
Solder Process Capability	Not applicable for solder process capability		

Product Compliance Disclaimer

This information is provided based on reasonable inquiry of our suppliers and represents our current actual knowledge based on the information they provided. This information is subject to change. The part numbers that TE has identified as EU RoHS compliant have a maximum concentration of 0.1% by weight in homogenous materials for lead, hexavalent chromium, mercury, PBB, PBDE, DBP, BBP, DEHP, DIBP, and 0.01% for cadmium, or qualify for an exemption to these limits as defined in the Annexes of Directive 2011/65/EU (RoHS2). Finished electrical and electronic equipment products will be CE marked as required by Directive 2011/65/EU. Components may not be CE marked. Additionally, the part numbers that TE has identified as EU ELV compliant have a maximum concentration of 0.1% by weight in homogenous materials for lead, hexavalent chromium, and mercury, and 0.01% for cadmium, or qualify for an exemption to these limits as defined in the Annexes of Directive 2000/53/EC (ELV). Regarding the REACH Regulation, the information TE provides on SVHC in articles for this part number is based on the latest European Chemicals Agency (ECHA) 'Guidance on requirements for substances in articles' posted at this URL: https://echa.europa.eu/guidance-documents/guidance-on-reach

## **Compatible Parts**

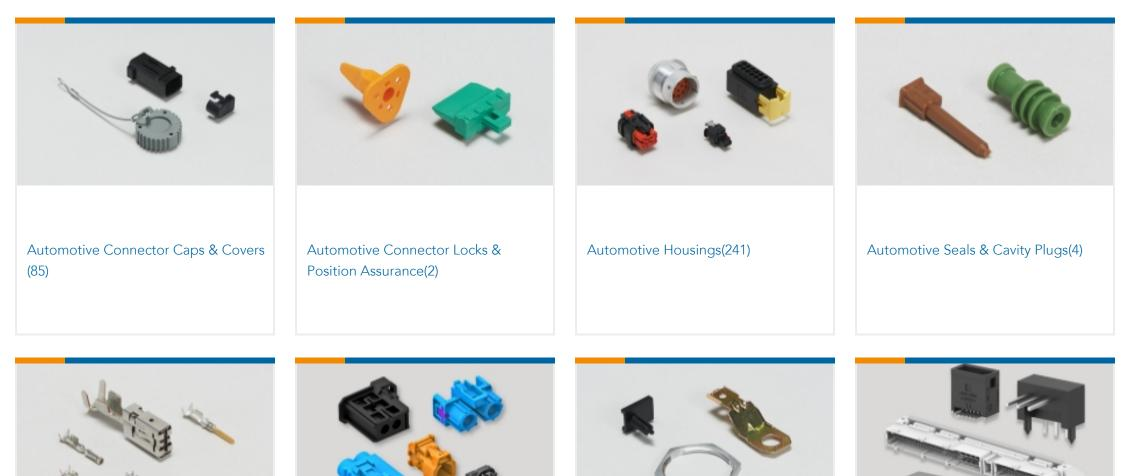


Housing for Female Terminals, Wire-to-Wire, 12 Position, .177 in [4.5 mm] Centerline, Sealable, Red, Cable Mount (Free-Hanging), AMPSEAL 16



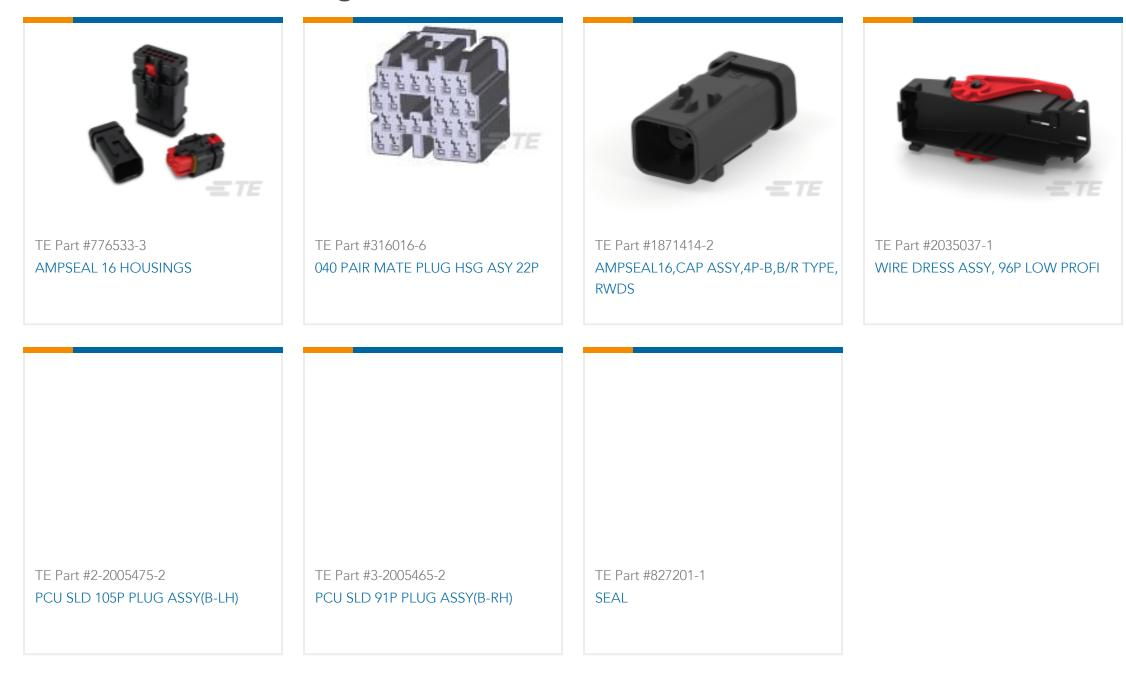


# Also in the Series | AMPSEAL 16



Automotive Terminals(33)	Data Connectivity Housings(3)	Other Automotive Connector	PCB Headers & Receptacles(3)
		Accessories(11)	

## Customers Also Bought



Housing for Female Terminals, Wire-to-Wire, 12 Position, .177 in [4.5 mm] Centerline, Sealable, Red, Cable Mount (Free-Hanging), AMPSEAL 16



## Documents

Product Drawings AS 16, 12P PLUG ASSY,RD,KEY 1

English

#### CAD Files

3D PDF

3D

Customer View Model ENG\_CVM\_CVM\_776533-1\_E\_c-776533-1-e.2d\_dxf.zip

English

Customer View Model ENG\_CVM\_CVM\_776533-1\_E\_c-776533-1-e.3d\_igs.zip

English

**Customer View Model** 

ENG\_CVM\_CVM\_776533-1\_E\_c-776533-1-e.3d\_stp.zip

English

By downloading the CAD file I accept and agree to the Terms and Conditions of use.

### Datasheets & Catalog Pages

ICT Terminals and Connectors Catalogue

English

CONNECTOR SELECTOR

English

Product Specifications
Application Specification

English

Product Environmental Compliance

**Product Compliance** 

English

Product Compliance

English

Instruction Sheets Instruction Sheet (U.S.)

English