

#### AMP | AMP Type III+

TE Internal #: 66108-5


Power Contacts, Contact, Gold, 26 – 24 AWG Wire Size, .12 – .2 mm² Wire Size, Wire & Cable, Crimp, Power & Signal, Socket, AMP

Type III+

View on TE.com >



Connectors > Power Connectors > Power Contacts



Power Contact Type: Contact

Contact Mating Area Plating Material: Gold

Wire Size: .12 – .2 mm<sup>2</sup>

Connector & Contact Terminates To: Wire & Cable

## **Features**

## **Product Type Features**

Power Contact Type	Contact
Connector & Contact Terminates To	Wire & Cable
Electrical Characteristics	
Test Current	13 A
Contact Features	
Contact Mating Area Plating Material	Gold
Contact Current Rating (Max)	13 A
Contact Type	Socket
Contact Retention Within Housing	With
Mating Pin Diameter	1.57 mm[.062 in]
Contact Base Material	Brass
Contact Mating Area Plating Material Thickness	.76 μm[30 μin]
Wire Contact Termination Area Plating Thickness	.25 μm[10 μin]
Wire Contact Termination Area Plating Material	Gold
Wire Contact Termination Area Plating Material Finish	Matte



Contact Orientation	Straight
Contact Underplating Material	Nickel
Contact Underplating Material Thickness	.76 μm[30 μin]
Contact Size	16
Termination Features	
Termination Method to Wire & Cable	Crimp
Mechanical Attachment	
Wire Insulation Support	With
Dimensions	
Wire Size	$.122 \text{ mm}^2$
Accepts Wire Insulation Diameter Range	.89 – 1.4 mm[.035 – .055 in]
Usage Conditions	
Operating Temperature Range	-55 – 150 °C[-67 – 302 °F]
Operation/Application	
Circuit Application	Power & Signal
Industry Standards	
VDE Tested	Yes
Agency/Standard	CSA, UL
UL File Number	E28476
Packaging Features	
Packaging Method	Reel, Reverse Reel
Packaging Quantity	4000
Other	
Wire/Cable Type	Discrete Wire
For Use With	CPC Connectors
Comment	Reverse reeled for mini-applicator. Overall insulation crimp diameter, including crimp barrel, must not exceed 3.18 [.125].

## **Product Compliance**

For compliance documentation, visit the product page on TE.com>

EU RoHS Directive 2011/65/EU	Compliant
------------------------------	-----------



EU ELV Directive 2000/53/EC	Compliant
China RoHS 2 Directive MIIT Order No 32, 2016	No Restricted Materials Above Threshold
EU REACH Regulation (EC) No. 1907/2006	Current ECHA Candidate List: JUNE 2022 (224) Candidate List Declared Against: JUNE 2022 (224) Does not contain REACH SVHC
Halogen Content	Low Halogen - Br, Cl, F, I < 900 ppm per homogenous material. Also BFR/CFR/PVC Free
Solder Process Capability	Not applicable for solder process capability

#### Product Compliance Disclaimer

This information is provided based on reasonable inquiry of our suppliers and represents our current actual knowledge based on the information they provided. This information is subject to change. The part numbers that TE has identified as EU RoHS compliant have a maximum concentration of 0.1% by weight in homogenous materials for lead, hexavalent chromium, mercury, PBB, PBDE, DBP, BBP, DEHP, DIBP, and 0.01% for cadmium, or qualify for an exemption to these limits as defined in the Annexes of Directive 2011/65/EU (RoHS2). Finished electrical and electronic equipment products will be CE marked as required by Directive 2011/65/EU. Components may not be CE marked. Additionally, the part numbers that TE has identified as EU ELV compliant have a maximum concentration of 0.1% by weight in homogenous materials for lead, hexavalent chromium, and mercury, and 0.01% for cadmium, or qualify for an exemption to these limits as defined in the Annexes of Directive 2000/53/EC (ELV). Regarding the REACH Regulation, the information TE provides on SVHC in articles for this part number is based on the latest European Chemicals Agency (ECHA) 'Guidance on requirements for substances in articles' posted at this URL: https://echa.europa.eu/guidance-documents/guidance-on-reach

## **Compatible Parts**





















TE Part # 2-2266335-2 OCEAN\_2.0\_APPLICATOR-S-055F070OA




TE Part # 2266335-2 OCEAN\_2.0\_APPLICATOR-S-055F070OA



## Also in the Series | AMP Type III+



Insertion & Extraction Tools(4)



Power Contacts(414)


# Customers Also Bought



TE Part #1-178128-3 Receptacle and Tab Housing: 5.08 mm pitch, 250-600V



TE Part #1-178288-6 DYNAMIC D3100 REC HSG 6P



TE Part #170334-1 205 PL MII,REC.,18-14,PTBR



TE Part #171074-1 75P SHORT SHIELD ASSY TE Part #171084-1 **GUIDE PIN** 

TE Part #171212-2 75P PIN HOOD 1/1

## **Documents**

**Product Drawings** 

III+ SKT,26-24,30AU>10,STRIP

English

#### **CAD Files**

**Customer View Model** 

ENG\_CVM\_CVM\_66108-5\_BD.2d\_dxf.zip



English

3D PDF

3D

**Customer View Model** 

ENG\_CVM\_CVM\_66108-5\_BD.3d\_igs.zip

English

**Customer View Model** 

ENG\_CVM\_CVM\_66108-5\_BD.3d\_stp.zip

English

By downloading the CAD file I accept and agree to the **Terms and Conditions** of use.

### **Product Specifications**

**Application Specification** 

English

**Instruction Sheets** 

Instruction Sheet (U.S.)

Japanese

Instruction Sheet (U.S.)

English