

FASTON | FASTON 110

TE Internal #: 62628-2

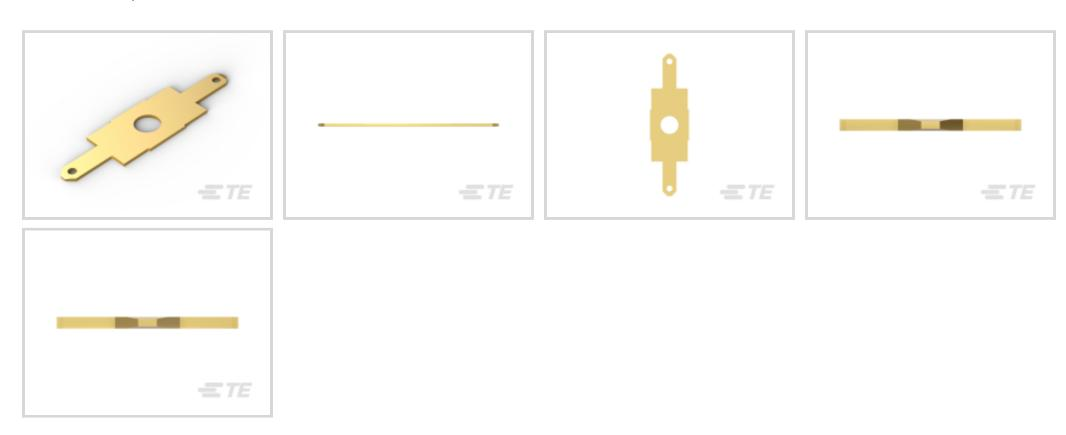
PCB Terminals, Tab, Mating Tab Width 2.8 mm [.11 in], PCB Hole Diameter 3.68 mm [.145 in], Through Hole - Screw, Unplated

Plating, None, FASTON 110

View on TE.com >



Terminals & Splices > PCB Terminals



PCB Terminal Type: Tab

Mating Tab Width: 2.8 mm [.11 in]

Mating Tab Thickness: .51 mm [.019 in]

PCB Hole Diameter: 3.68 mm [.145 in]

Termination Method to Printed Circuit Board

Termination Method to Printed Circuit Board: Through Hole - Screw

Features

Product Type Features

PCB Terminal Mounting Style	Stud Mount
Configuration Features	
Stud Hole	Yes
Terminal Angle	180°
Contact Features	
PCB Terminal Type	Tab
Mating Tab Width	2.8 mm[.11 in]
Mating Tab Thickness	.51 mm[.019 in]
Terminal Plating Material	Unplated
Contact Underplating Material	None
Terminal Size	2.8
Terminal Orientation	Straight
Termination Features	

Through Hole - Screw



Product Terminates To	Printed Circuit Board
Dimensions	
Stud Diameter	3.68 mm[.145 in]
PCB Hole Diameter	3.68 mm[.145 in]
Usage Conditions	
Insulation Option	Uninsulated
Operating Temperature Range	-40 - 105 °C[-40 - 221 °F]
Industry Standards	
CSA Certified	Yes
Packaging Features	
Packaging Quantity	1000
Packaging Method	Bag

Product Compliance

For compliance documentation, visit the product page on TE.com>

EU RoHS Directive 2011/65/EU	Compliant
EU ELV Directive 2000/53/EC	Compliant
China RoHS 2 Directive MIIT Order No 32, 2016	No Restricted Materials Above Threshold
EU REACH Regulation (EC) No. 1907/2006	Current ECHA Candidate List: JUNE 2022 (224) Candidate List Declared Against: JAN 2022 (223) SVHC > Threshold: Not Yet Reviewed
Halogen Content	Low Halogen - Br, Cl, F, I < 900 ppm per homogenous material. Also BFR/CFR/PVC Free
Solder Process Capability	Not applicable for solder process capability

Product Compliance Disclaimer

This information is provided based on reasonable inquiry of our suppliers and represents our current actual knowledge based on the information they provided. This information is subject to change. The part numbers that TE has identified as EU RoHS compliant have a maximum concentration of 0.1% by weight in homogenous materials for lead, hexavalent chromium, mercury, PBB, PBDE, DBP, BBP, DEHP, DIBP, and 0.01% for cadmium, or qualify for an exemption to these limits as defined in the Annexes of Directive 2011/65/EU (RoHS2). Finished electrical and electronic equipment products will be CE marked as required by Directive 2011/65/EU. Components may not be CE marked. Additionally, the part numbers that TE has identified as EU ELV compliant have a maximum concentration of 0.1% by weight in homogenous materials for lead, hexavalent chromium, and mercury, and 0.01% for cadmium, or qualify for an exemption to these limits as defined in the Annexes of Directive 2000/53/EC (ELV). Regarding the REACH Regulation, the information TE provides on SVHC in articles for this part number is based on the latest European Chemicals Agency (ECHA) 'Guidance on



requirements for substances in articles' posted at this URL: https://echa.europa.eu/guidance-documents/guidance-on-reach

Compatible Parts











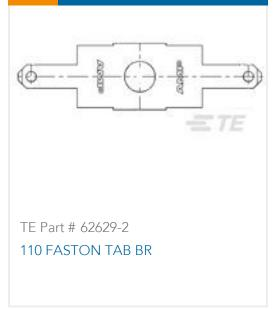






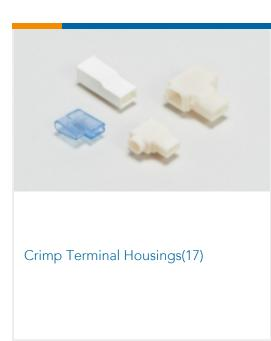


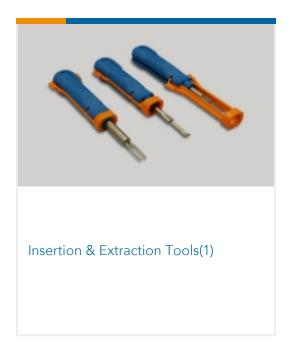





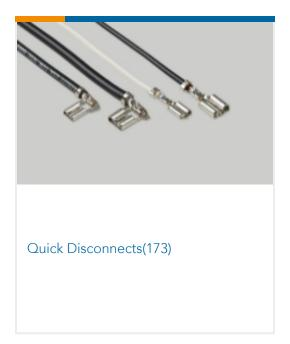


Also in the Series | FASTON 110









Customers Also Bought


















Documents

Product Drawings

110 FASTON TAB BR

English

CAD Files

3D PDF

3D

Customer View Model

ENG_CVM_CVM_62628-2_M.2d_dxf.zip

English

Customer View Model

ENG_CVM_62628-2_M.3d_igs.zip

English

Customer View Model

ENG_CVM_CVM_62628-2_M.3d_stp.zip

English

By downloading the CAD file I accept and agree to the **Terms and Conditions** of use

Datasheets & Catalog Pages

FASTON Tabs

English

Product Specifications

Product Specification

English

Product Environmental Compliance

TE Material Declaration

PCB Terminals, Tab, Mating Tab Width 2.8 mm [.11 in], PCB Hole Diameter 3.68 mm [. 145 in], Through Hole - Screw, Unplated Plating, None, FASTON 110



English