

EUROCARD

TE Internal #: 5650458-5

Eurocard Connectors, Receptacle, Board-to-Board, 64 Position, .1 in [2.54 mm] Centerline, Printed Circuit Board, 2 Row, Vertical, 32

Column

View on TE.com >



Connectors > PCB Connectors > Backplane Connectors > Eurocard Connectors



Connector & Housing Type: Receptacle

Connector System: Board-to-Board

Termination Post & Tail Length: 2.49 mm [.098 in]

Number of Positions: 64

Centerline (Pitch): 2.54 mm [.1 in]

Features

Product Type Features

| Connector & Housing Type | Receptacle |
|-----------------------------------|-----------------------|
| Connector System | Board-to-Board |
| Sealable | No |
| Connector & Contact Terminates To | Printed Circuit Board |
| DIN Size | Half |
| DIN Level | II |

Configuration Features

| Number of Positions | 64 |
|----------------------------|----------|
| Number of Rows | 2 |
| PCB Mount Orientation | Vertical |
| Number of Columns | 32 |
| Number of Signal Positions | 64 |
| Rows Loaded | A, C |

Electrical Characteristics



| Operating Voltage | 250 VAC |
|---|-------------------------------|
| Contact Features | |
| Contact Cross Section | .25 x .25 mm[.01 x .01 in] |
| PCB Contact Termination Area Plating Material Thickness | 2.54 – 5.08 μm[100 – 200 μin] |
| Contact Type | Socket |
| Contact Mating Area Plating Material Thickness | .76 μm[30 μin] |
| Contact Mating Area Plating Material | Gold |
| PCB Contact Termination Area Plating Material | Tin |
| Contact Base Material | Copper Alloy |
| Contact Current Rating (Max) | 1.5 A |
| Termination Features | |
| Termination Method to Printed Circuit Board | Through Hole - Solder |
| Termination Post & Tail Length | 2.49 mm[.098 in] |
| Mechanical Attachment | |
| Mating Alignment Type | Polarization |
| Mating Retention | Without |
| Mating Alignment | With |
| PCB Mount Alignment | Without |
| Panel Mount Feature | Without |
| PCB Mount Retention | Without |
| Connector Mounting Type | Board Mount |
| Housing Features | |
| Housing Material | Polymer - GF |
| Housing Color | Gray |
| Centerline (Pitch) | 2.54 mm[.1 in] |
| Dimensions | |
| Connector Height | 11.5 mm[.453 in] |
| PCB Thickness (Recommended) | 1.57 mm[.062 in] |
| Row-to-Row Spacing | 2.54 mm[.1 in] |
| Usage Conditions | |
| Operating Temperature Range | -55 – 105 °C[-67 – 221 °F] |
| Operation/Application | |



| Circuit Application | Signal |
|------------------------|----------|
| Industry Standards | |
| UL Flammability Rating | UL 94V-0 |
| Packaging Features | |
| Packaging Method | Box |

Product Compliance

For compliance documentation, visit the product page on TE.com>

| EU RoHS Directive 2011/65/EU | Compliant |
|---|---|
| EU ELV Directive 2000/53/EC | Compliant |
| China RoHS 2 Directive MIIT Order No 32, 2016 | No Restricted Materials Above Threshold |
| EU REACH Regulation (EC) No. 1907/2006 | Current ECHA Candidate List: JUNE 2022 (224) Candidate List Declared Against: JAN 2022 (223) SVHC > Threshold: Not Yet Reviewed |
| Halogen Content | Not Low Halogen - contains Br or Cl > 900 ppm. |
| Solder Process Capability | Wave solder capable to 265°C |

Product Compliance Disclaimer

This information is provided based on reasonable inquiry of our suppliers and represents our current actual knowledge based on the information they provided. This information is subject to change. The part numbers that TE has identified as EU RoHS compliant have a maximum concentration of 0.1% by weight in homogenous materials for lead, hexavalent chromium, mercury, PBB, PBDE, DBP, BBP, DEHP, DIBP, and 0.01% for cadmium, or qualify for an exemption to these limits as defined in the Annexes of Directive 2011/65/EU (RoHS2). Finished electrical and electronic equipment products will be CE marked as required by Directive 2011/65/EU. Components may not be CE marked. Additionally, the part numbers that TE has identified as EU ELV compliant have a maximum concentration of 0.1% by weight in homogenous materials for lead, hexavalent chromium, and mercury, and 0.01% for cadmium, or qualify for an exemption to these limits as defined in the Annexes of Directive 2000/53/EC (ELV). Regarding the REACH Regulation, the information TE provides on SVHC in articles for this part number is based on the latest European Chemicals Agency (ECHA) 'Guidance on requirements for substances in articles' posted at this URL: https://echa.europa.eu/guidance-documents/guidance-on-reach

Compatible Parts





=TE




ASSEMBLY, RECEPTACLE, EURO, TYPE

TE Part # 5650951-5 ASSY, PIN, EUROCARD, TYPE C, LEAD-

TE Part # 5536356-5 ASSY,PIN,EUROCARD,"C",LEAD-FREE,A&C,64/9

TE Part # 5536406-5 ASSY,PIN,EUROCARD,"C",LEAD-FREE,A&C,64/9



TE Part # 650951-5 064 EURO TYPE C PIN ST ASSY



TE Part # 536356-5 064 EURO TYPE C PIN BL ASSY



TE Part # 9-1393644-4 V42254B1200C963=PC612 MESSERLE








Customers Also Bought









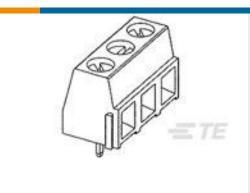
AMP-LATCH UNIVERSAL HEADERS


TE Part #640453-8 08P MTA100 HDR ASSY SQ R/A

TE Part #5-146256-3 06 MODII HDR DRST B/A .100CL L

TE Part #794190-1 06P MINI UMNL2 PLUG HSG UL94V0









TE Part #5650459-5 ASSEMBLY, RECEPTACLE, EURO, TYPE



TE Part #DT15-2P HDR, 2P, GRY, ST, NI/CU





Documents

Product Drawings

ASSEMBLY, RECEPTACLE, EURO, TYPE

English

CAD Files

Customer View Model

ENG_CVM_CVM_5650458-5_O.2d_dxf.zip

English

3D PDF

3D

Customer View Model

ENG_CVM_CVM_5650458-5_O.3d_igs.zip

English

Customer View Model

ENG_CVM_CVM_5650458-5_O.3d_stp.zip

English

By downloading the CAD file I accept and agree to the **Terms and Conditions** of use.

Product Specifications

Application Specification

English

Product Environmental Compliance

Product Compliance

English

Product Compliance

English