# 5177983-3 ACTIVE

#### Free Height

TE Internal #: 5177983-3

PCB Mount Receptacle, Vertical, Board-to-Board, 80 Position, .031 in [.8 mm] Centerline, Gold, Surface Mount, Signal, Natural, Free

Height

View on TE.com >




Connectors > PCB Connectors > PCB Headers & Receptacles > Free Height Receptacle Conn: Board-Board, Vertical, 80, 0.8mm











PCB Connector Assembly Type: PCB Mount Receptacle

PCB Mount Orientation: Vertical
Connector System: Board-to-Board

Number of Positions: 80

Centerline (Pitch): .8 mm [ .031 in ]

Dielectric Withstanding Voltage (Max)

Insulation Resistance

All Free Height Receptacle Conn: Board-Board, Vertical, 80, 0.8mm (24)

# **Features**

# **Product Type Features**

| PCB Connector Assembly Type       | PCB Mount Receptacle  |
|-----------------------------------|-----------------------|
| Connector System                  | Board-to-Board        |
| Sealable                          | No                    |
| Connector & Contact Terminates To | Printed Circuit Board |
| Configuration Features            |                       |
|                                   |                       |
| Stackable                         | Yes                   |
| Stackable PCB Mount Orientation   | Yes<br>Vertical       |
|                                   |                       |
| PCB Mount Orientation             | Vertical              |

500 VAC

 $2 M\Omega$ 



| Operating Voltage                                       | 100 VAC            |
|---|--------------------|
| Body Features   |                    |
| Primary Product Color                                   | Natural            |
| Contact Features  |                    |
| Contact Layout  | Inline             |
| PCB Contact Termination Area Plating Material Thickness | 2 μm[78.74 μin]    |
| Mating Tab Width  | .4 mm[.016 in]     |
| Mating Tab Thickness                                    | .2 mm[.008 in]     |
| PCB Contact Termination Area Plating Material Finish    | Matte              |
| Contact Shape & Form                                    | Square             |
| PCB Contact Termination Area Plating Material           | Tin                |
| Contact Base Material                                   | Copper Alloy       |
| Contact Mating Area Plating Material                    | Gold               |
| Contact Mating Area Plating Material Thickness          | .2 μm[8 μin]       |
| Contact Type  | Socket             |
| Contact Current Rating (Max)                            | .5 A               |
| Termination Features                                    |                    |
| Rectangular Termination Post & Tail Thickness           | .2 mm[.008 in]     |
| Rectangular Termination Post & Tail Width               | .3 mm[.012 in]     |
| Termination Method to Printed Circuit Board             | Surface Mount      |
| Mechanical Attachment                                   |                    |
| PCB Mount Alignment Type                                | Positioning Bosses |
| Locating Post Length                                    | .5 mm[.02 in]      |
| Mating Alignment  | With               |
| Mating Alignment Type                                   | Polarization       |
| PCB Mount Retention                                     | Without            |
| PCB Mount Alignment                                     | With               |
| Connector Mounting Type                                 | Board Mount        |
| Housing Features  |                    |
| Mating Entry Location                                   | Тор                |
| Centerline (Pitch)                                      | .8 mm[.031 in]     |
| Housing Material  | Matte              |
|   |                    |



#### **Dimensions**

| Connector Height | 5 mm[.197 in]  |
|------------------|--|
| Stack Height     | 5 mm, 6 mm, 7 mm, 8 mm[.197 in][.236 in][.<br>276 in][.315 in] |
| Usage Conditions |  |

| Housing Temperature Rating  | High                       |
|-----------------------------|----------------------------|
| Operating Temperature Range | -40 - 125 °C[-40 - 257 °F] |

## Operation/Application

| Assembly Process Feature | None   |
|--------------------------|--------|
| Circuit Application      | Signal |

# **Industry Standards**

| UL Flammability Rating | UL 94V-0 |
|------------------------|----------|
|------------------------|----------|

# **Packaging Features**

|                    | .5 in     |
|--------------------|-----------|
| Packaging Quantity | 12        |
| Packaging Type     | Box, Tube |

# **Product Compliance**

For compliance documentation, visit the product page on TE.com>

| EU RoHS Directive 2011/65/EU                  | Compliant   |
|---|---|
| EU ELV Directive 2000/53/EC                   | Compliant   |
| China RoHS 2 Directive MIIT Order No 32, 2016 | No Restricted Materials Above Threshold   |
| EU REACH Regulation (EC) No. 1907/2006        | Current ECHA Candidate List: JUNE 2022 (224) Candidate List Declared Against: JAN 2022 (223) SVHC > Threshold: Not Yet Reviewed |
| Halogen Content                               | Low Halogen - Br, Cl, F, I < 900 ppm per<br>homogenous material. Also BFR/CFR/PVC<br>Free                                       |
| Solder Process Capability                     | Reflow solder capable to 260°C  |

Product Compliance Disclaimer

This information is provided based on reasonable inquiry of our suppliers and represents our current actual knowledge based on the information they provided. This information is subject to change. The part numbers that TE has identified as EU RoHS compliant have a maximum concentration of 0.1% by weight in homogenous materials for lead, hexavalent



chromium, mercury, PBB, PBDE, DBP, BBP, DEHP, DIBP, and 0.01% for cadmium, or qualify for an exemption to these limits as defined in the Annexes of Directive 2011/65/EU (RoHS2). Finished electrical and electronic equipment products will be CE marked as required by Directive 2011/65/EU. Components may not be CE marked. Additionally, the part numbers that TE has identified as EU ELV compliant have a maximum concentration of 0.1% by weight in homogenous materials for lead, hexavalent chromium, and mercury, and 0.01% for cadmium, or qualify for an exemption to these limits as defined in the Annexes of Directive 2000/53/EC (ELV). Regarding the REACH Regulation, the information TE provides on SVHC in articles for this part number is based on the latest European Chemicals Agency (ECHA) 'Guidance on requirements for substances in articles' posted at this URL: https://echa.europa.eu/guidance-documents/guidance-on-reach

# **Compatible Parts**










# Also in the Series | Free Height




# Customers Also Bought



















TE Part #1-1768812-2 LBC-13040

#### **Documents**

# **Product Drawings**

0.8FH,R05H.5,080,08/Sn,TU

English

#### **CAD Files**

3D PDF

3D

**Customer View Model** 

ENG\_CVM\_CVM\_5177983-3\_A.2d\_dxf.zip

English

**Customer View Model** 

ENG\_CVM\_CVM\_5177983-3\_A.3d\_igs.zip

English

**Customer View Model** 

ENG\_CVM\_CVM\_5177983-3\_A.3d\_stp.zip

English

By downloading the CAD file I accept and agree to the **Terms and Conditions** of use.

# Datasheets & Catalog Pages

Fine Pitch Stacking Connectors - 0.8mm Free Height (FH) Connectors

English

# **Product Specifications**

**Product Specification** 

English

**Product Specification** 

English



Product Environmental Compliance

MD\_5177983-3\_050720181140\_dmtec

English

MD\_5177983-3\_050720181140\_dmtec

English