

# AMP | SUPERSEAL 1.0mm

TE Internal #: 3-1437290-7 Housing for Female Terminals, Wire-to-Board / Wire-to-Device, 26 Position, .118 in [3 mm] Centerline, Sealable, Black, SUPERSEAL 1.0 mm

#### View on TE.com >

Connectors > Automotive Connectors > Connector Housings > SUPERSEAL Connector Housings: 1.0 mm



Connector & Housing Type: Housing for Female Terminals

Mating Pin Diameter: 1 mm [.039 in ]

Connector System: Wire-to-Board, Wire-to-Device

Number of Positions: 26

Centerline (Pitch): 3 mm [.118 in ]

#### All SUPERSEAL Connector Housings: 1.0 mm (10)



# Features

### **Product Type Features**

Connector & Housing Shape	Rectangular
Connector & Housing Type	Housing for Female Terminals
Connector System	Wire-to-Board, Wire-to-Device
Sealable	Yes
Hybrid Connector	No
Primary Locking Feature	Integrated in Housing
Configuration Features	
Number of Positions	26
Number of Rows	4
Electrical Characteristics	
Operating Voltage	250 VAC
Nominal Voltage Architecture	12 V, 24 V, 42 V, 48 V, 80 V, 90 V, 125 V, 240 V

Housing for Female Terminals, Wire-to-Board / Wire-to-Device, 26 Position, .118 in [3 mm] Centerline, Sealable, Black, SUPERSEAL 1.0mm



# **Body Features**

	4000
Cable Exit Angle	180°
Body Material	PBT GF
Primary Product Color	Black
Connector Code	1
Contact Features	
Contact Type	Socket
Mating Pin Diameter	1 mm[.039 in]
Mechanical Attachment	
Mounting Feature	Without
Terminal Position Assurance	Yes
Strain Relief	Without
Mating Alignment Type	Keyed
Mating Alignment	With
Connector Mounting Type	Cable Mount (Free-Hanging)
Housing Features	

3 mm[.118 in]

### Dimensions

Centerline (Pitch)

Product Width	32.2 mm[1.268 in]
Product Length	32.15 mm[1.266 in]
Product Height	34.55 mm[1.36 in]
Row-to-Row Spacing	3 mm[.118 in]
Usage Conditions	
Operating Temperature (Max)	70 °C, 75 °C, 80 °C, 85 °C, 90 °C, 100 °C, 105 °C, 110 °C, 120 °C, 125 °C[158 °F][167 ° F][176 °F][185 °F][194 °F][212 °F][221 °F][230 °F][248 °F][257 °F]
Operating Temperature Range	-40 – 125 °C[-40 – 257 °F]
Industry Standards	
Degree of Protection	JIS D0203
UL Flammability Rating	UL 94V-2
Packaging Features	
Packaging Method	Tube

**C** For support call+1 800 522 6752

Housing for Female Terminals, Wire-to-Board / Wire-to-Device, 26 Position, .118 in [3 mm] Centerline, Sealable, Black, SUPERSEAL 1.0mm



#### Other

Serviceable	Yes
Connector Position Assurance Capable	No

# **Product Compliance**

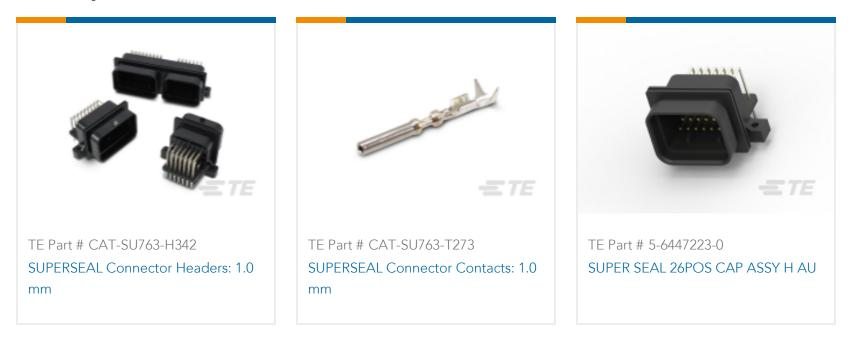
#### For compliance documentation, visit the product page on TE.com>

EU RoHS Directive 2011/65/EU	Compliant
EU ELV Directive 2000/53/EC	Compliant
China RoHS 2 Directive MIIT Order No 32, 2016	No Restricted Materials Above Threshold
EU REACH Regulation (EC) No. 1907/2006	Current ECHA Candidate List: JUNE 2022 (224) Candidate List Declared Against: JAN 2022 (223) SVHC > Threshold: Not Yet Reviewed
Halogen Content	Not Low Halogen - contains Br or Cl > 900 ppm.
Solder Process Capability	Not applicable for solder process capability

Product Compliance Disclaimer

This information is provided based on reasonable inquiry of our suppliers and represents our current actual knowledge based on the information they provided. This information is subject to change. The part numbers that TE has identified as EU RoHS compliant have a maximum concentration of 0.1% by weight in homogenous materials for lead, hexavalent chromium, mercury, PBB, PBDE, DBP, BBP, DEHP, DIBP, and 0.01% for cadmium, or qualify for an exemption to these limits as defined in the Annexes of Directive 2011/65/EU (RoHS2). Finished electrical and electronic equipment products will be CE marked as required by Directive 2011/65/EU. Components may not be CE marked. Additionally, the part numbers that TE has identified as EU ELV compliant have a maximum concentration of 0.1% by weight in homogenous materials for lead, hexavalent chromium, and mercury, and 0.01% for cadmium, or qualify for an exemption to these limits as defined in the Annexes of Directive 2000/53/EC (ELV). Regarding the REACH Regulation, the information TE provides on SVHC in articles for this part number is based on the latest European Chemicals Agency (ECHA) 'Guidance on requirements for substances in articles' posted at this URL: https://echa.europa.eu/guidance-documents/guidance-on-reach

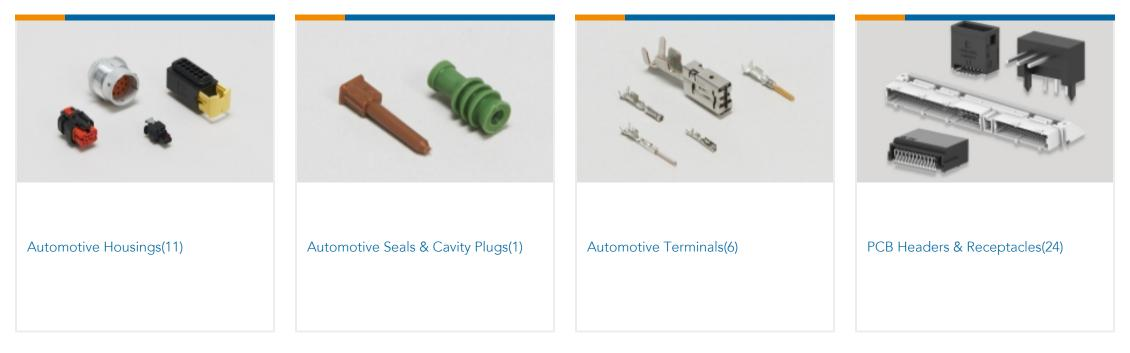
# **Compatible Parts**



Housing for Female Terminals, Wire-to-Board / Wire-to-Device, 26 Position, .118 in [3 mm] Centerline, Sealable, Black, SUPERSEAL 1.0mm



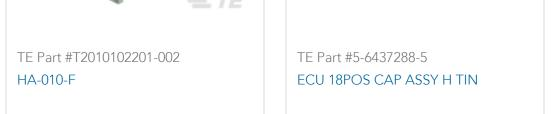
# Also in the Series | SUPERSEAL 1.0mm



# Customers Also Bought







# Documents

Product Drawings 26POS,SUPERSEAL,REC HSG ASSY,SLD,COD 1

English

**CAD** Files

3D PDF

3D

Customer View Model ENG\_CVM\_CVM\_3-1437290-7\_A.2d\_dxf.zip

English

Customer View Model

ENG\_CVM\_CVM\_3-1437290-7\_A.3d\_igs.zip

English

Customer View Model

ENG\_CVM\_CVM\_3-1437290-7\_A.3d\_stp.zip

Housing for Female Terminals, Wire-to-Board / Wire-to-Device, 26 Position, .118 in [3 mm] Centerline, Sealable, Black, SUPERSEAL 1.0mm



### English

By downloading the CAD file I accept and agree to the **Terms and Conditions** of use.

Datasheets & Catalog Pages

## ICT Terminals and Connectors Catalogue

English

CONNECTOR SELECTOR

English

Product Specifications

Receptacle Contact, Super Seal Connector

Japanese

**Application Specification** 

Japanese

Super Seal Connector

Japanese

**Application Specification** 

Japanese

Instruction Sheets

Instruction Sheet (non U.S.)

English

SUPER SEAL CONNECTOR PLUG HOUSING CONNECTOR

English

Agency Approvals UL Report

English