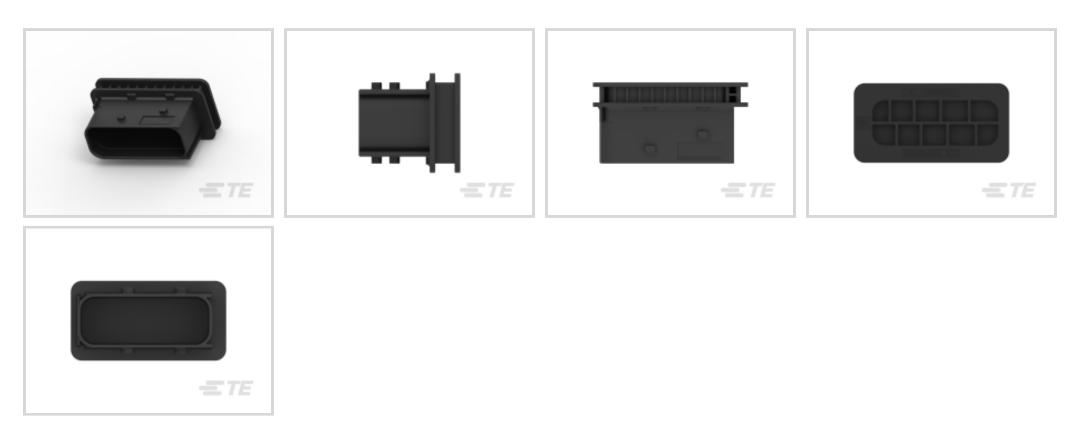
2112303-1 🗸 ACTIVE

AMP | Heavy Duty Sealed Connector Series TE Internal #: 2112303-1 Automotive Connector Caps & Covers, Cover, Cable Exit Angle 180° (In-Line), Black, PBT GF, Wire-to-Wire, Heavy Duty Sealed Connector Series

View on TE.com >

Connectors > Automotive Connectors > Connector Accessories > Connector Caps & Covers > Heavy Duty Sealed Connector Series Cap



Protection & Strain Relief Accessory Type: Cover Cable Exit Angle: 180° (In-Line)

Strain Relief: Without

Primary Product Color: Black

Primary Product Material: **PBT GF**

All Heavy Duty Sealed Connector Series Cap (10)



Features

Product Type Features

Protection & Strain Relief Accessory Type	Cover
Connector System	Wire-to-Wire
Configuration Features	
Number of Positions	4, 12, 15, 16, 18
Body Features	
Cable Exit Angle	180° (In-Line)
Primary Product Color	Black
Primary Product Material	PBT GF
Mechanical Attachment	
Strain Relief	Without
Usage Conditions	
Compatible With Connector Style	Housing For Female Terminals

2112303-1

Automotive Connector Caps & Covers, Cover, Cable Exit Angle 180° (In-Line), Black, PBT GF, Wire-to-Wire, Heavy Duty Sealed Connector Series



Operating Temperature (Max)	70 °C, 75 °C, 80 °C, 85 °C, 90 °C, 100 °C, 105 °C, 110 °C, 120 °C, 125 °C, 130 °C, 140 ° C[158 °F][167 °F][176 °F][185 °F][194 °F][212 °F][221 °F][230 °F][248 °F][257 °F][266 °F] [284 °F]
Operating Temperature Range	-40 - 140 °C[-40 - 284 °F]
Industry Standards	
UL Flammability Rating	UL 94V-0
Packaging Features	
Packaging Quantity	500
Packaging Method	Box
Product Compliance For compliance documentation, visit the product page on TE.com>	
EU RoHS Directive 2011/65/EU	Compliant
EU ELV Directive 2000/53/EC	Compliant
China RoHS 2 Directive MIIT Order No 32, 2016	No Restricted Materials Above Threshold
EU REACH Regulation (EC) No. 1907/2006	Current ECHA Candidate List: JUNE 2022 (224) Candidate List Declared Against: JUNE

2022 (224) Does not contain REACH SVHC

Not Low Halogen - contains Br or Cl > 900 ppm.

Not applicable for solder process capability

Halogen Content

Solder Process Capability

Product Compliance Disclaimer

This information is provided based on reasonable inquiry of our suppliers and represents our current actual knowledge based on the information they provided. This information is subject to change. The part numbers that TE has identified as EU RoHS compliant have a maximum concentration of 0.1% by weight in homogenous materials for lead, hexavalent chromium, mercury, PBB, PBDE, DBP, BBP, DEHP, DIBP, and 0.01% for cadmium, or qualify for an exemption to these limits as defined in the Annexes of Directive 2011/65/EU (RoHS2). Finished electrical and electronic equipment products will be CE marked as required by Directive 2011/65/EU. Components may not be CE marked. Additionally, the part numbers that TE has identified as EU ELV compliant have a maximum concentration of 0.1% by weight in homogenous materials for lead, hexavalent chromium, and mercury, and 0.01% for cadmium, or qualify for an exemption to these limits as defined in the Annexes of Directive 2000/53/EC (ELV). Regarding the REACH Regulation, the information TE provides on SVHC in articles for this part number is based on the latest European Chemicals Agency (ECHA) 'Guidance on requirements for substances in articles' posted at this URL: https://echa.europa.eu/guidance-documents/guidance-on-reach

Compatible Parts

2112303-1

Automotive Connector Caps & Covers, Cover, Cable Exit Angle 180° (In-Line), Black, PBT GF, Wire-to-Wire, Heavy Duty Sealed Connector Series






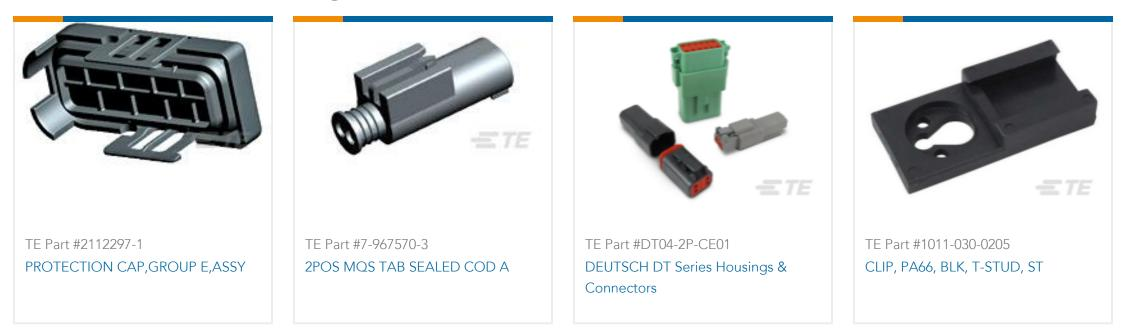
Also in the Series | Heavy Duty Sealed Connector Series



Automotive e	onnector	Caps a	COVCIS	
(25)				



Customers Also Bought



2112303-1

Automotive Connector Caps & Covers, Cover, Cable Exit Angle 180° (In-Line), Black, PBT GF, Wire-to-Wire, Heavy Duty Sealed Connector Series





Documents

Product Drawings PROTECTION CAP, FOR REC.HSG GROUP E

English

CAD Files

3D PDF

3D

Customer View Model

ENG_CVM_CVM_2112303-1_A_c-2112303-1-a.2d_dxf.zip

English

Customer View Model

ENG_CVM_CVM_2112303-1_A_c-2112303-1-a.3d_igs.zip

English

Customer View Model

ENG_CVM_CVM_2112303-1_A_c-2112303-1-a.3d_stp.zip

English

By downloading the CAD file I accept and agree to the Terms and Conditions of use

Datasheets & Catalog Pages

HDSCS Catalog

English

ICT Terminals and Connectors Catalogue

English

CONNECTOR SELECTOR

English

Product Specifications Application Specification

English