TE Internal #: 171825-6

PCB Mount Header, Vertical, Wire-to-Board, 6 Position, .197 in [5

mm] Centerline, Partially Shrouded, Tin, Through Hole - Solder,

Signal, Natural

View on TE.com >




#### Connectors > PCB Connectors > PCB Headers & Receptacles











Connector System: Wire-to-Board

Number of Positions: 6
Number of Rows: 1

Centerline (Pitch): 5 mm [ .197 in ]
PCB Mount Orientation: Vertical

#### **Features**

#### Product Type Features

Connector System	Wire-to-Board
Header Type	Partially Shrouded
Sealable	No
Connector & Contact Terminates To	Printed Circuit Board
PCB Connector Assembly Type	PCB Mount Header
Configuration Features	
Number of Positions	6
Number of Rows	1
PCB Mount Orientation	Vertical
Electrical Characteristics	
Operating Voltage	250 VAC
Body Features	
Connector Profile	Low

Natural

Primary Product Color



#### **Contact Features**

Contact Mating Area Length	7.5 mm[.295 in]
Mating Square Post Dimension	.64 mm[.025 in]
PCB Contact Termination Area Plating Material Thickness	.8 μm
Contact Mating Area Plating Material Thickness	.8 μm[31.49 μin]
Contact Shape & Form	Square
PCB Contact Termination Area Plating Material	Tin
Contact Base Material	Brass
Contact Mating Area Plating Material	Tin
Contact Type	Pin
Contact Current Rating (Max)	5 A

#### **Termination Features**

Square Termination Post & Tail Dimension	.64 mm[.025 in]
Termination Post & Tail Length	3.6 mm[.142 in]
Termination Method to Printed Circuit Board	Through Hole - Solder

### Mechanical Attachment

Mating Alignment Type	Polarization
Mating Retention	With
Panel Mount Feature	Without
PCB Mount Retention Type	Retention Solder Tails
Mating Retention Type	Polarized Lock
Connector Mounting Type	Board Mount
Mating Alignment	With
PCB Mount Alignment	Without
PCB Mount Retention	With

## **Housing Features**

Housing Material	6/6 Nylon
Centerline (Pitch)	5 mm[.197 in]

#### **Dimensions**

Connector Length	15 mm[.591 in]
Connector Height	10.4 mm[.409 in]
PCB Thickness (Recommended)	1.6 mm[.063 in]



#### **Usage Conditions**

Operating Temperature Range	-20 - 95 °C[-4 - 203 °F]
Operation/Application	
Circuit Application	Signal
Industry Standards	
CSA Rating	Certified
Agency/Standard	UL
UL Flammability Rating	UL 94V-0
Packaging Features	
Packaging Quantity	500
Packaging Type	Bag, Box

#### **Product Compliance**

For compliance documentation, visit the product page on TE.com>

EU RoHS Directive 2011/65/EU	Compliant
EU ELV Directive 2000/53/EC	Compliant
China RoHS 2 Directive MIIT Order No 32, 2016	No Restricted Materials Above Threshold
EU REACH Regulation (EC) No. 1907/2006	Current ECHA Candidate List: JUNE 2022 (224) Candidate List Declared Against: JUNE 2022 (224) Does not contain REACH SVHC
Halogen Content	Low Halogen - Br, Cl, F, I < 900 ppm per homogenous material. Also BFR/CFR/PVC Free
Solder Process Capability	Wave solder capable to 265°C

#### Product Compliance Disclaimer

This information is provided based on reasonable inquiry of our suppliers and represents our current actual knowledge based on the information they provided. This information is subject to change. The part numbers that TE has identified as EU RoHS compliant have a maximum concentration of 0.1% by weight in homogenous materials for lead, hexavalent chromium, mercury, PBB, PBDE, DBP, BBP, DEHP, DIBP, and 0.01% for cadmium, or qualify for an exemption to these limits as defined in the Annexes of Directive 2011/65/EU (RoHS2). Finished electrical and electronic equipment products will be CE marked as required by Directive 2011/65/EU. Components may not be CE marked. Additionally, the part numbers that TE has identified as EU ELV compliant have a maximum concentration of 0.1% by weight in homogenous materials for lead, hexavalent chromium, and mercury, and 0.01% for cadmium, or qualify for an exemption to these limits as defined in the Annexes of Directive 2000/53/EC (ELV). Regarding the REACH Regulation, the information TE provides on SVHC in articles for this part number is based on the latest European Chemicals Agency (ECHA) 'Guidance on requirements for substances in articles' posted at this URL: https://echa.europa.eu/guidance-documents/guidance-on-reach



## Compatible Parts



EIS REC. HSG 6P-NATURAL



EIS LOW PROFILE HSG 6P NATURAL



MTEI CONN. 6P REC FEED THRU

TE Part # 172187-6



# Customers Also Bought

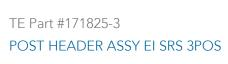






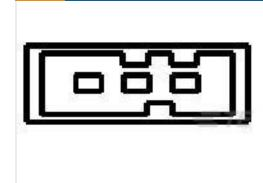












TE Part #2-1903328-3
DYNAMIC 4200S HDR ASSY H 3P Y





#### **Documents**

Product Drawings
POST HDR ASSY VERT AMP EI CONN

English

CAD Files
3D PDF

3D



**Customer View Model** 

ENG\_CVM\_CVM\_171825-6\_Y2.2d\_dxf.zip

English

**Customer View Model** 

ENG\_CVM\_CVM\_171825-6\_Y2.3d\_igs.zip

English

**Customer View Model** 

ENG\_CVM\_CVM\_171825-6\_Y2.3d\_stp.zip

English

By downloading the CAD file I accept and agree to the **Terms and Conditions** of use

#### Datasheets & Catalog Pages

1-1773972-5\_EIS\_Connectors\_Brochure

English

#### **Product Specifications**

Crimping of AMP El Series Connector Contacts

Japanese

**Application Specification** 

Japanese

#### **Product Environmental Compliance**

POST HDR ASSY VERT AMP EI CONN

English

POST HDR ASSY VERT AMP EI CONN

English

### **Agency Approvals**

Agency Approval Document

English