


TH/.025 Connector System

TE Internal #: 1379662-5 Housing for Female Terminals, Wire-to-Board / Wire-to-Wire / Wireto-Device, 12 Position, .087 in [2.2 mm] Centerline, TH/.025 Connector System

View on TE.com >



Connectors > Automotive Connectors > Connector Housings > TH/.025 CONNECTOR SYSTEM, HOUSING



Connector & Housing Type: Housing for Female Terminals

Mating Tab Width: .64 mm [.025 in]

Connector System: Wire-to-Board, Wire-to-Device, Wire-to-Wire

Number of Positions: 12

Centerline (Pitch): 2.2 mm [.087 in]

All TH/.025 CONNECTOR SYSTEM, HOUSING (202)

Features

Product Type Features

Connector & Housing Shape

Connector & Housing Type

Rectangular

Housing for Female Terminals

Connector System	Wire-to-Board, Wire-to-Device, Wire-to- Wire
Sealable	No
Hybrid Connector	No
Primary Locking Feature	On the Terminal
Configuration Features	
Number of Positions	12
Number of Rows	2
Electrical Characteristics	
Operating Voltage	14 VDC
Nominal Voltage Architecture	12 V
Body Features	
Cable Exit Angle	180°
Body Material	PBT
Primary Product Color	Natural

Housing for Female Terminals, Wire-to-Board / Wire-to-Wire / Wire-to-Device, 12 Position, .087 in [2.2 mm] Centerline, TH/.025 Connector System



Contact Features

Contact Size	.63mm
Contact Type	Receptacle
Mating Tab Width	.64 mm[.025 in]
Mechanical Attachment	
Mounting Feature	Without
Terminal Position Assurance	Yes
Strain Relief	Without
Mating Alignment Type	Keyed
Mating Alignment	With
Connector Mounting Type	Cable Mount (Free-Hanging)
Housing Features	
Centerline (Pitch)	2.2 mm[.087 in]
Dimensions	
Product Width	21 mm[.827 in]
Product Length	17.4 mm[.685 in]
Product Height	15.8 mm[.622 in]
Row-to-Row Spacing	3 mm[.118 in]
Usage Conditions	
Operating Temperature (Max)	70 °C, 75 °C, 80 °C, 85 °C, 90 °C, 100 °C [158 °F][167 °F][176 °F][185 °F][194 °F][212 ° F]
Operating Temperature Range	-40 - 100 °C[-40 - 212 °F]
Operation/Application	
Circuit Application	Signal
Industry Standards	
UL Flammability Rating	UL 94HB
Packaging Features	
Packaging Quantity	800
Packaging Method	Box
Other	
Serviceable	Yes

Housing for Female Terminals, Wire-to-Board / Wire-to-Wire / Wire-to-Device, 12 Position, .087 in [2.2 mm] Centerline, TH/.025 Connector System



Connector Position Assurance Capable

No

Product Compliance

For compliance documentation, visit the product page on TE.com>

EU RoHS Directive 2011/65/EU	Compliant
EU ELV Directive 2000/53/EC	Compliant
China RoHS 2 Directive MIIT Order No 32, 2016	No Restricted Materials Above Threshold
EU REACH Regulation (EC) No. 1907/2006	Current ECHA Candidate List: JAN 2022 (223) Candidate List Declared Against: JAN 2022 (223) Does not contain REACH SVHC
Halogen Content	Low Halogen - Br, Cl, F, I < 900 ppm per homogenous material. Also BFR/CFR/PVC Free
Solder Process Capability	Not applicable for solder process capability

Product Compliance Disclaimer

This information is provided based on reasonable inquiry of our suppliers and represents our current actual knowledge based on the information they provided. This information is subject to change. The part numbers that TE has identified as EU RoHS compliant have a maximum concentration of 0.1% by weight in homogenous materials for lead, hexavalent chromium, mercury, PBB, PBDE, DBP, BBP, DEHP, DIBP, and 0.01% for cadmium, or qualify for an exemption to these limits as defined in the Annexes of Directive 2011/65/EU (RoHS2). Finished electrical and electronic equipment products will be CE marked as required by Directive 2011/65/EU. Components may not be CE marked. Additionally, the part numbers that TE has identified as EU ELV compliant have a maximum concentration of 0.1% by weight in homogenous materials for lead, hexavalent chromium, and mercury, and 0.01% for cadmium, or qualify for an exemption to these limits as defined in the Annexes of Directive 2000/53/EC (ELV). Regarding the REACH Regulation, the information TE provides on SVHC in articles for this part number is based on the latest European Chemicals Agency (ECHA) 'Guidance on requirements for substances in articles' posted at this URL: https://echa.europa.eu/guidance-documents/guidance-on-reach

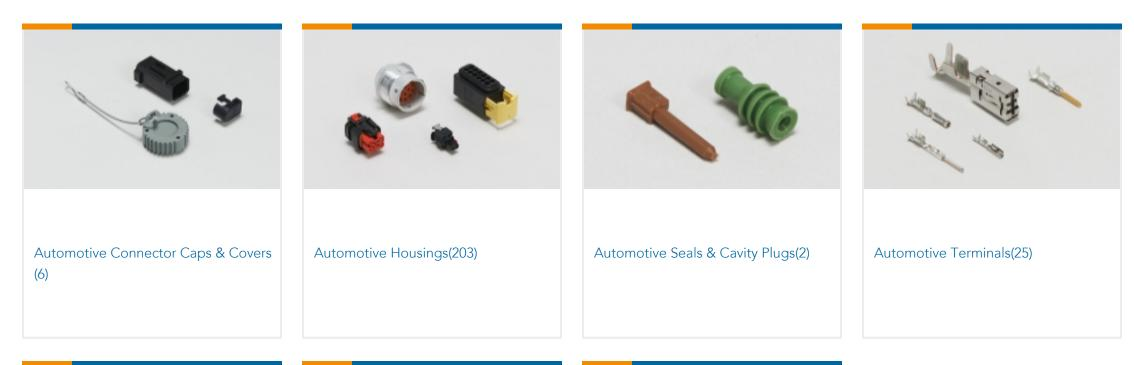
Compatible Parts

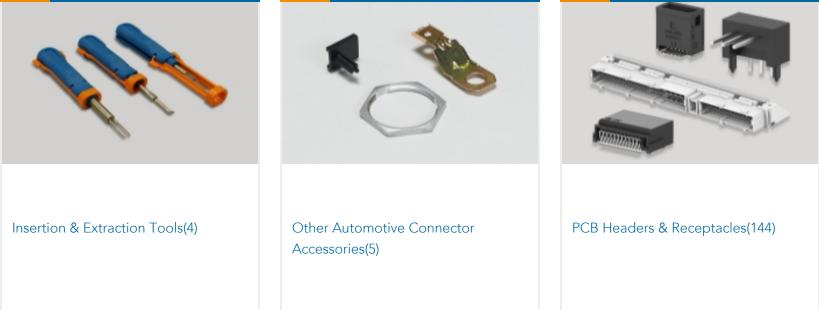


Also in the Series | TH/.025 Connector System

Housing for Female Terminals, Wire-to-Board / Wire-to-Wire / Wire-to-Device, 12 Position, .087 in [2.2 mm] Centerline, TH/.025 Connector System







Customers Also Bought



TH/.025 CONNECTOR SYSTEM, HOUSING	TIMER, RECEPTACLE AND TAB	4 MINIFUSES CLIPSHUNT (4-6)	JOINT VERT G2	
= TE				
TE Part #1544275-2 CLIP 6,3 SECU 1-3	TE Part #1544662-2 PC 2V NG1 BLEU			

Documents

Product Drawings 12W PLUG HSG ASSY NATURAL

English

CAD Files

Customer View Model

ENG_CVM_1379662-5_A.3d_igs.zip

English

Customer View Model

Housing for Female Terminals, Wire-to-Board / Wire-to-Wire / Wire-to-Device, 12 Position, .087 in [2.2 mm] Centerline, TH/.025 Connector System



ENG_CVM_1379662-5_A.3d_stp.zip

English

Customer View Model

ENG_CVM_1379662-5_A.2d_dxf.zip

English

3D PDF

3D

By downloading the CAD file I accept and agree to the **Terms and Conditions** of use.

Datasheets & Catalog Pages

TH/.025 Connector Series

English

Product Specifications

Packaging specification for TH Tab en Plug (TH TES)

English

Product Specification

English

Instruction Sheets

Instruction Sheet (non U.S.)

English