

# Delphi Harsh Environment Series (HES) Connection Systems

The Delphi Harsh Environment Series (HES) Connection Systems include circular connectors, terminals, and a rectangular 50 and 60 way header. The 24 shell size industry standard connector includes six terminal configurations (47, 31, 29, 23, 21, and 19). Delphi's circular connection systems are available with straight and right angle conduit wire dress covers on both receptacle and plug assemblies.


The HES Connection Systems provide higher current capability, improved sealing, higher terminal retention and a significant cost advantage compared to standard pin-and-sleeve systems. Delphi HES Connection Systems are also compatible with existing systems in the commercial and agricultural vehicle markets.

**HES Connection Systems** 

#### Benefits

#### Terminals

- High current performance is realized through the selection of high conductive materials
- Robust design with a stainless steel sleeve that provides stability and protection to contact interface area
- Overlapping wing design provides exceptional strain relief and larger outside diameter cable range capability
- Crimp stability over the terminal life with the use of tin in the crimp area
- Wide range of cable sizes accommodated with Delphi's crimp design
- Interchangeability with industry standard terminal products



**HES Terminals** 

#### • HES Circular Connectors

- Sealing performance exceeds expectations with recessed 3-rib design that will maintain sealing properties
  even if a tight wire dress is applied, providing better sealing capability up to 30% compared to existing
  designs
- Superior contact (terminal) retention performance virtually eliminates terminal unseats with a specialized finger design that results in better retention up to 40% when compared to existing designs
- o Interchangeability with industry standard circular products
- Ergonomic design for ease of assembly and to maintain quality:
  - Arrows help simplify pre-engagement of locking collar for simplified mating
  - Visual lock engagement window
  - Color coded seals to distinguish between various cable diameters as well as terminal gender
  - Low torque engage
- Robust construction through sonic welding the seal retainer construction and using wave spring design that ensures the connection system maintains face seal compression, even when subjected to the high vibration commercial vehicle SAE J-2030 standard

### Delphi Harsh Environment Series (HES) Connection Systems

#### Header System

- Virtually eliminates unseats with Delphi's two stage terminal retainer design
- High vibration design passes 29 Grms vibration specification
- Chemical resistant header face seals with the use of flourosilicone
- Built-in probing window protect the female terminal during the build process
- Over-torque bolt design protects the header when too much torque is applied
- True pin position is one of the tightest in the industry at 0.225 mm, ensuring easy mounting to a circuit board
- Interchangeability with industry standard products

#### Typical Applications

Delphi Harsh Environment Series products are suited for the following industries:

- Agriculture
- Commercial vehicle
- Construction
- Marine
- Other harsh environment applications

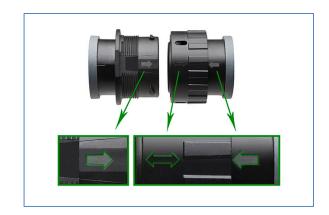
The HES circular design is ideally suited for making connections in a vehicle sheet metal firewall pass-through locations. Because of the rugged connection system design, they are well suited for engine compartments. HES headers are an ideal choice for high density device I/Os that are mounted directly to the engine.



**HES Circular Connectors** 



**HES Header System** 

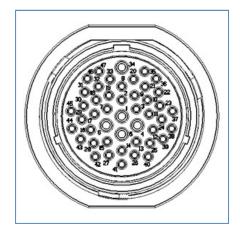


Arrows help simplify pre-engagement of locking collar for simplified mating

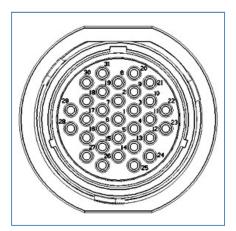
### **▶** Specifications for Connectors and Terminals

Size 16 (1.6 mm)   Size 12 (2.4 mm)	Contacts	Size 20 (1.0 mm)	
Size 12 (2.4 mm)   Delphi tooling available for each current configuration   Sealing Plugs   Size 20 and 16   Size 12   Size 20 and 16   Size 12   Size 12   Operating Temperature   -55°C to + 125°C	Contacto		
Sealing Plugs   Size 20 and 16   Size 12			
Size 12  Operating Temperature  Durability  Durability  No electrical or mechanical defects after 100 cycles of engagement or disengagement (1000 cycles for the diagnostic connector)  Physical Shock  Withstands 50 Gs of mechanical shock in three axes without mechanical failure  Vibration  Sinusoidal vibration of 20 GRMS and random vibration of 12.4 GRMS without physical damage of loss of continuity  IP67 rating  Withstands high pressure spray of 375 cycles of 1020 psi @ 150 gal/hr. Withstands water submersion of 3 feet without water intrusion  Cable Range for Optimal Sealing  Contact size:  Blue Seal:  Contact size:  Blue Seal:  Orange Seal:  Size 10 (1.0)  Size 15 (1.6)  Size 12 (2.4)  2.45 - 3.60 mm²  2.90 - 4.30 mm²  No corrosion after exposure to 100 hrs of salt fog  Electrical  Contact Current Rating  Contact Size:  Max. Current (Amps):  Size 12  Contact Resistance  10 mΩ for cable ≤ 18 Ga.  6.7 mΩ for cable ≤ 18 Ga.  6.7 mΩ for cable ≤ 16 Ga.  Dielectric Withstanding Voltage  Insulation Resistance  Greater than 20 MΩ  Mechanical  Contact Retention to Housing  Contact Size:  Retention Force:  Size 12  365 N  Mating Torque  Less than 4 Nm  Physical  Housing  Glass filled nylon  Seals  Silicone  Contact  Contact Content Terminal Hood  Stainless steel	Application Tooling	` '	
Operating Temperature         -55°C to + 125°C           Durability         No electrical or mechanical defects after 100 cycles of engagement or disengagement (1000 cycles for the diagnostic connector)           Physical Shock         Withstands 50 Gs of mechanical shock in three axes without mechanical failure           Vibration         Sinusoidal vibration of 20 GRMS and random vibration of 12.4 GRMS without physical damage of loss of continuity           Sealing Capability         IP67 rating           Withstands high pressure spray of 375 cycles of 1020 psi @ 150 gal/hr. Withstands water submersion of 3 feet without water intrusion           Cable Range for Optimal Sealing         Contact size: Blue Seal: Orange Seal: Size 20 (1.0) 1.10 - 2.40 mm² 1.80 - 3.05 mm² Size 15 (1.6) 1.30 - 2.85 mm² 2.25 - 3.70 mm² Size 15 (1.6) 1.30 - 2.85 mm² 2.290 - 4.30 mm²           Corrosion Resistance         No corrosion after exposure to 100 hrs of salt fog           Electrical         Ontact Size: Max. Current (Amps): Size 12 (2.4) 2.45 - 3.60 mm² 2.90 - 4.30 mm²           Size 16 28 Size 12 40         28 Size 12 40           Contact Resistance         10 mΩ for cable ≤ 18 Ga. 6.7 mΩ for cabl	Sealing Plugs	Size 20 and 16	
Durability   No electrical or mechanical defects after 100 cycles of engagement or disengagement (1000 cycles for the diagnostic connector)		Size 12	
disengagement (1000 cycles for the diagnostic connector)   Physical Shock   Withstands 50 Gs of mechanical shock in three axes without mechanical failure   Vibration   Sinusoidal vibration of 20 GRMS and random vibration of 12.4 GRMS without physical damage of loss of continuity   Sealing Capability   IP67 rating   Withstands high pressure spray of 375 cycles of 1020 psi @ 150 gal/hr. Withstands high pressure spray of 375 cycles of 1020 psi @ 150 gal/hr. Withstands water submersion of 3 fete without water intrusion   Cable Range for Optimal Sealing   Contact size: Blue Seal:	Operating Temperature	- 55 ℃ to + 125 ℃	
Physical Shock   Withstands 50 Gs of mechanical shock in three axes without mechanical failure   Sinusoidal vibration of 20 GRMS and random vibration of 12.4 GRMS without physical damage of loss of continuity   P67 rating   Withstands high pressure spray of 375 cycles of 1020 psi @ 150 gal/hr. Withstands water submersion of 3 feet without water intrusion   Cable Range for Optimal Sealing   Contact size: Blue Seal: Orange Seal: Size 20 (1.0)   1.10 - 2.40 mm²   1.80 - 3.05 mm²   Size 15 (1.6)   1.30 - 2.85 mm²   2.25 - 3.70 mm²   Size 12 (2.4)   2.45 - 3.60 mm²   2.90 - 4.30 mm²	Durability		
Sinusoidal vibration of 20 GRMS and random vibration of 12.4 GRMS without physical damage of loss of continuity	Physical Shock	Withstands 50 Gs of mechanical shock in three axes without mechanical	
Sealing Capability	Vibration		
Withstands high pressure spray of 375 cycles of 1020 psi @ 150 gal/hr. Withstands water submersion of 3 feet without water intrusion	Sealing Capability		
Withstands water submersion of 3 feet without water intrusion	coming capacity		
	Cable Range for Optimal Sealing	Contact size: Blue Seal: Orange Seal:	
Corrosion Resistance       No corrosion after exposure to 100 hrs of salt fog         Electrical         Contact Current Rating       Contact Size: Max. Current (Amps): Size 20 18 Size 16 28 Size 12 40         Contact Resistance       10 mΩ for cable ≤ 18 Ga. 6.7 mΩ for cable > 16 Ga.         Dielectric Withstanding Voltage       1000 V AC         Insulation Resistance       Greater than 20 MΩ         Mechanical       Contact Size: Retention Force: Size 20 160 N Size 16 270 N Size 12 365 N         Mating Torque       Less than 4 Nm         Un-mating Torque       Less than 4 Nm         Physical       Housing         Galass filled nylon       Seals         Contact       Copper alloy         Female Terminal Hood       Stainless steel		Size 20 (1.0) 1.10 - 2.40 mm <sup>2</sup> 1.80 - 3.05 mm <sup>2</sup>	
Corrosion Resistance       No corrosion after exposure to 100 hrs of salt fog         Electrical         Contact Current Rating       Contact Size: Max. Current (Amps): Size 20 18 Size 16 28 Size 12 40         Contact Resistance       10 mΩ for cable ≤ 18 Ga. 6.7 mΩ for cable > 16 Ga.         Dielectric Withstanding Voltage       1000 V AC         Insulation Resistance       Greater than 20 MΩ         Mechanical       Contact Size: Retention Force: Size 20 160 N Size 16 270 N Size 12 365 N         Mating Torque       Less than 4 Nm         Un-mating Torque       Less than 4 Nm         Physical       Housing         Galass filled nylon       Seals         Contact       Copper alloy         Female Terminal Hood       Stainless steel		Size 15 (1.6) 1.30 - 2.85 mm <sup>2</sup> 2.25 - 3.70 mm <sup>2</sup>	
Electrical         Contact Current Rating       Contact Size: Max. Current (Amps): Size 20 18 Size 16 28 Size 12 40         Contact Resistance $10 \text{ mΩ for cable} \le 18 \text{ Ga.}$ 6.7 mΩ for cable $> 16 \text{ Ga.}$ Dielectric Withstanding Voltage $1000 \text{ V AC}$ Insulation Resistance       Greater than $20 \text{ MΩ}$ Mechanical         Contact Retention to Housing       Contact Size: Retention Force: Size 20 160 N Size 16 270 N Size 12 365 N         Mating Torque       Less than $4 \text{ Nm}$ Un-mating Torque       Less than $4 \text{ Nm}$ Physical         Housing       Glass filled nylon         Seals       Silicone         Contact       Copper alloy         Female Terminal Hood       Stainless steel			
Contact Current Rating       Contact Size: Max. Current (Amps): Size 20 18 Size 16 28 Size 12 40         Contact Resistance       10 mΩ for cable ≤ 18 Ga. 6.7 mΩ for cable > 16 Ga.         Dielectric Withstanding Voltage       1000 V AC         Insulation Resistance       Greater than 20 MΩ         Mechanical       Contact Size: Retention Force: Size 20 160 N Size 16 270 N Size 12 365 N         Mating Torque       Less than 4 Nm         Un-mating Torque       Less than 4 Nm         Physical         Housing       Glass filled nylon         Seals       Silicone         Contact       Copper alloy         Female Terminal Hood       Stainless steel		No corrosion after exposure to 100 hrs of salt fog	
Size 2018 Size 1628 Size 1240Contact Resistance10 mΩ for cable ≤ 18 Ga. 6.7 mΩ for cable > 16 Ga.Dielectric Withstanding Voltage1000 V ACInsulation ResistanceGreater than 20 MΩMechanicalContact Size: Retention Force: Size 20Contact Retention to HousingContact Size: Retention Force: Size 16Mating TorqueLess than 4 NmUn-mating TorqueLess than 4 NmPhysicalHousingGlass filled nylonSealsSiliconeContactCopper alloyFemale Terminal HoodStainless steel			
Size 16 Size 1228 Size 12Contact Resistance10 mΩ for cable ≤ 18 Ga. 6.7 mΩ for cable > 16 Ga.Dielectric Withstanding Voltage1000 V ACInsulation ResistanceGreater than 20 MΩMechanicalContact Size: Retention Force: Size 20 Size 16 270 N Size 16 270 N Size 12 365 NMating Torque Un-mating Torque HousingLess than 4 NmPhysical Housing Seals Contact Contact Copper alloyGlass filled nylon Stainless steel	Contact Current Rating	\ \ \ \ \ \ \ \ \ \ \ \ \ \ \ \ \ \ \	
Size 1240Contact Resistance10 mΩ for cable ≤ 18 Ga. 6.7 mΩ for cable > 16 Ga.Dielectric Withstanding Voltage1000 V ACInsulation ResistanceGreater than 20 MΩMechanicalContact Size: Retention Force: Size 20Contact Retention to HousingContact Size: Retention Force: Size 16Mating TorqueLess than 4 NmUn-mating TorqueLess than 4 NmPhysicalHousingGlass filled nylonSealsSiliconeContactCopper alloyFemale Terminal HoodStainless steel			
Contact Resistance       10 mΩ for cable ≤ 18 Ga.         6.7 mΩ for cable > 16 Ga.         Dielectric Withstanding Voltage       1000 V AC         Insulation Resistance       Greater than 20 MΩ         Mechanical         Contact Retention to Housing       Contact Size: Retention Force: Size 20 160 N Size 16 270 N Size 12 365 N         Mating Torque       Less than 4 Nm         Un-mating Torque       Less than 4 Nm         Physical         Housing       Glass filled nylon         Seals       Silicone         Contact       Copper alloy         Female Terminal Hood       Stainless steel			
6.7 mΩ for cable > 16 Ga.    Dielectric Withstanding Voltage   1000 V AC     Insulation Resistance   Greater than 20 MΩ	On the et Decisters of		
Dielectric Withstanding Voltage     1000 V AC       Insulation Resistance     Greater than 20 MΩ       Mechanical     Contact Size: Retention Force: Size 20 160 N Size 16 270 N Size 12 365 N       Mating Torque     Less than 4 Nm       Un-mating Torque     Less than 4 Nm       Physical       Housing     Glass filled nylon       Seals     Silicone       Contact     Copper alloy       Female Terminal Hood     Stainless steel	Contact Resistance		
Insulation Resistance       Greater than 20 MΩ         Mechanical       Contact Size: Retention Force: Size 20 160 N Size 16 270 N Size 12 365 N         Mating Torque       Less than 4 Nm         Un-mating Torque       Less than 4 Nm         Physical         Housing       Glass filled nylon         Seals       Silicone         Contact       Copper alloy         Female Terminal Hood       Stainless steel	Dialogtria Withstanding Voltage		
Mechanical  Contact Retention to Housing  Contact Size: Retention Force: Size 20 160 N Size 16 270 N Size 12 365 N  Mating Torque  Less than 4 Nm Un-mating Torque  Less than 4 Nm  Physical  Housing  Glass filled nylon  Seals  Silicone  Contact  Copper alloy  Female Terminal Hood  Stainless steel	·		
Contact Retention to Housing  Contact Size: Retention Force: Size 20 160 N Size 16 270 N Size 12 365 N  Mating Torque Less than 4 Nm Un-mating Torque Less than 4 Nm  Physical  Housing Glass filled nylon Seals Silicone Contact Copper alloy Female Terminal Hood Stainless steel		Greater than 20 MΩ	
Size 20 160 N Size 16 270 N Size 12 365 N  Mating Torque Less than 4 Nm Un-mating Torque Less than 4 Nm  Physical Housing Glass filled nylon Seals Silicone Contact Copper alloy Female Terminal Hood Stainless steel		Contact Size: Retention Force:	
Size 16 270 N Size 12 365 N  Mating Torque Less than 4 Nm Un-mating Torque Less than 4 Nm  Physical Housing Glass filled nylon Seals Silicone Contact Copper alloy Female Terminal Hood Stainless steel	Contact Netermon to Housing		
Size 12 365 N  Mating Torque Less than 4 Nm  Un-mating Torque Less than 4 Nm  Physical  Housing Glass filled nylon  Seals Silicone  Contact Copper alloy  Female Terminal Hood Stainless steel			
Mating Torque Less than 4 Nm Un-mating Torque Less than 4 Nm  Physical Housing Glass filled nylon Seals Silicone Contact Copper alloy Female Terminal Hood Stainless steel			
Un-mating Torque  Physical  Housing  Glass filled nylon  Seals  Contact  Copper alloy  Female Terminal Hood  Less than 4 Nm  Glass filled nylon  Stainless steel	Mating Torque		
PhysicalHousingGlass filled nylonSealsSiliconeContactCopper alloyFemale Terminal HoodStainless steel			
Housing Glass filled nylon Seals Silicone Contact Copper alloy Female Terminal Hood Stainless steel	Ŭ I	•	
Seals Silicone Contact Copper alloy Female Terminal Hood Stainless steel		Glass filled nylon	
Contact Copper alloy Female Terminal Hood Stainless steel		Silicone	
Female Terminal Hood Stainless steel	Contact		
	Plating	Nickel and gold with tin in crimp area	

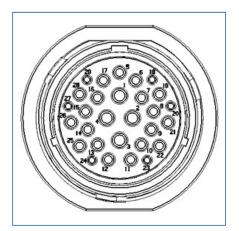
#### **▶ HES 24 Shell Terminal Patterns**



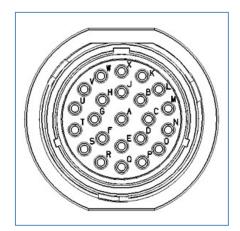
47 Way 42 size 20 5 size 16 Thin wall (blue seal)



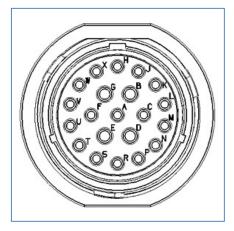
31 Way 31 size 16 Thin wall (blue seal) Regular/heavy wall (orange seal)



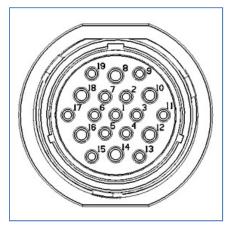
29 Way 6 size 20 19 size 16 4 size 12 Thin wall (blue seal) Regular/heavy wall (orange seal)



23 Way 23 size 16 Thin wall (blue seal) Regular/heavy wall (orange seal)



21 Way 17 size 16 4 size 12 Thin wall (blue seal)



19 Way 13 size 16 6 size 12 Thin wall (blue seal)



### ▶ HES Assembly Part Numbers — Standard Configuration

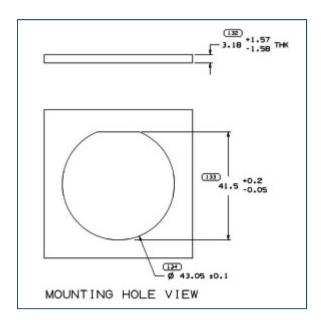
Description –	New Part	Old Part Number	New Mating Part
HES Assembly	Number	(backshell, non-backshell)	Number
47 Way M Asm Thin	15544324	13719103, 13653493	15544892
47 Way F Asm Thin	15544892	13719104, 13653492	15544324
31 Way M Asm Thin	15544325	13719105, 13667925	15544893
31 Way M Asm Thick	15544326	13719107, 13698338	15544894
31 Way F Asm Thin	15544893	13719106, 13667935	15544325
31 Way F Asm Thick	15544894	13719108, 13698339	15544326
29 Way M Asm Thin	15544327	13719109, 13697106	15544895
29 Way M Asm Thick	15544328	13719111, 13698344	15544896
29 Way F Asm Thin	15544895	13719110, 13697107	15544327
29 way F Asm Thick	15544896	13719112, 13698345	15544328
23 Way M Asm Thin	15544329	13719113, 13697104	15544897
23 Way M Asm Thick	15544330	13719115, 13698342	15544898
23 Way F Asm Thin	15544897	13719114, 13697105	15544329
23 Way F Asm Thick	15544898	13719116, 13698343	15544330
21 Way M Asm Thin	15544331	13719117, 13697102	15544899
21 Way M Asm Thick	15544332	13719119, 13698340	15544901
21 Way F Asm Thin	15544899	13719118, 13697103	15544331
21 Way F Asm Thick	15544901	13719121, 13698341	15544332
19 Way M Asm Thin	15544333	13719123, 13697108	15544902
19 Way M Asm Thick	15544334	13719125, 13698346	15544903
19 Way F Asm Thin	15544902	13719124, 13697109	15544333
19 Way F Asm Thick	15544903	13719126, 13698347	15544334

### **▶** HES Assembly Part Numbers — Reverse Configuration

Description – HES Assembly	New Part Number	Old Part Number (backshell, non-backshell)	New Mating Part Number
31 Way M Asm Thin	15544343	13765454, 13765449	15544348
31 Way M Asm Thick	15544344	13765455, 13765450	15544349
31 Way F Asm Thin	15544348	13765456, 13765452	15544343
31 Way F Asm Thick	15544349	13765457, 13765453	15544344
19 Way M Asm Thin	15544345	13765458, 13752444	15544350
19 Way M Asm Thick	15544346	13765459, 13765447	15544351
19 Way F Asm Thin	15544350	13765460, 13752445	15544345
19 Way F Asm Thick	15544351	13765461, 13765451	15544346

Light seal color represents female/sleeve terminal

Dark seal color represents male/pin terminal



Mounting specification for the HES size 24 rceptacle

#### Conduit Backshell Wire Dress

Part Number	Conduit Size	Configuration
13767802	19	Wire dress straight
13767803	22	
13667839	25	
13767805	19	Wire dress right angle
13767806	22	
13667840	25	

### Cavity Seal Plugs

Part Number	Terminal Cavity
13756464	Size 20 and 16
13756465	Size 12

#### Miscellaneous Accessories

Part Number	Description
13780240	Gasket
13813956	Gasket with adhesive
13752446	Shipping cover (reverse pin cover)
13668988	Shipping cover (standard pin cover)
15417623	Nut
13840220	Lock washer



HES non-threaded backshell conduit adaptors



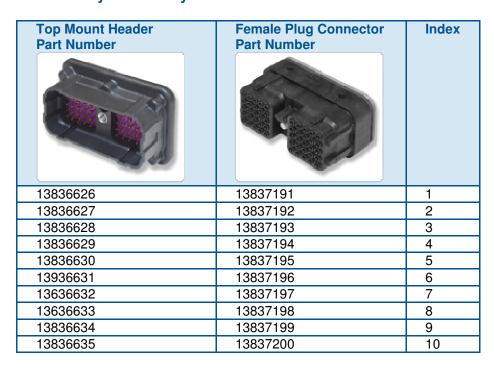
**HES plugs** 

## Delphi Harsh Environment Series (HES) Connection Systems

#### ▶ Specifications for the 50/60 Way Header Connections

Contacto	Simo 20 (4.0 mm)	
Contacts	Size 20 (1.0 mm)	
Sealing Plugs	Size 20 (Note: Different part number than HES circulars)	
Operating Temperature	- 55 ℃ to + 125 ℃	
Physical Shock	Withstands 50 Gs of mechanical shock in three axes without mechanical failure	
Vibration	29.4 Grms	
Sealing Capability	IPX7	
Corrosion Resistance	No corrosion after exposure to 100 hours of salt fog	
	Chemical resistant flourosilicon face seal on the header	
Electrical		
Contact Current Rating	Size 20: 18 amps maximum current	
Contact Plating	Selective gold with tin in crimp area on the female contact	
	Gold flash palladium on the header pins	
Mechanical		
Contact Retention to	Contact size: Retention force:	
Housing	Size 20 90 N	
Physical		
Housing High temperature, glass filled nylon		
Seals	Flourosilicone face seals	
Silicone cable seals		
Contact	Contact Copper alloy	
Plating	Female: Gold with tin in crimp area	
	Male: Gold flash palladium	

### ▶ HES 50-way Header System



#### ▶ HES 60-Way Header System

Bottom Flange Mount Header Part Number	Top Mount Header Part Number	Female Plug Connector Part Number	Index
Available upon request	13836616	13837180	1
Available upon request	13836617	13837181	2
Available upon request	13836618	13837182	3
Available upon request	13836619	13837183	4
13806062	13836620	13837184	5
13806064	13836621	13837185	6
13806065	13836622	13837186	7
Available upon request	13836623	13837187	8
Available upon request	13836624	13837188	9
Available upon request	13836625	13837189	10

#### Miscellaneous HES 50/60 Way Header Accessories

	Part Number	Description
	15475969	Backshell 60-way
ı	15475968	Backshell 50-way
ı	12129557	Cavity plug



**HES Header Accessory** 

#### ▶ The Delphi Advantage

Delphi is one of the world's leading automotive suppliers of advanced terminals, connectors, sealing, wiring and cable products. Delphi's deep understanding of various connection system technologies and the company's vast research and development capabilities have enabled continuing innovation.

Delphi is a source for high value solutions and our expertise is built into every product. Delphi has a thorough understanding of markets around the world and a global network of resources. Delphi relies on its global capabilities, consistent processes, and extensive testing to develop and manufacture a comprehensive offering of terminals, connectors, sealing, wiring and cable products. The result is that Delphi provides customers with robust, reliable products and world-class quality.