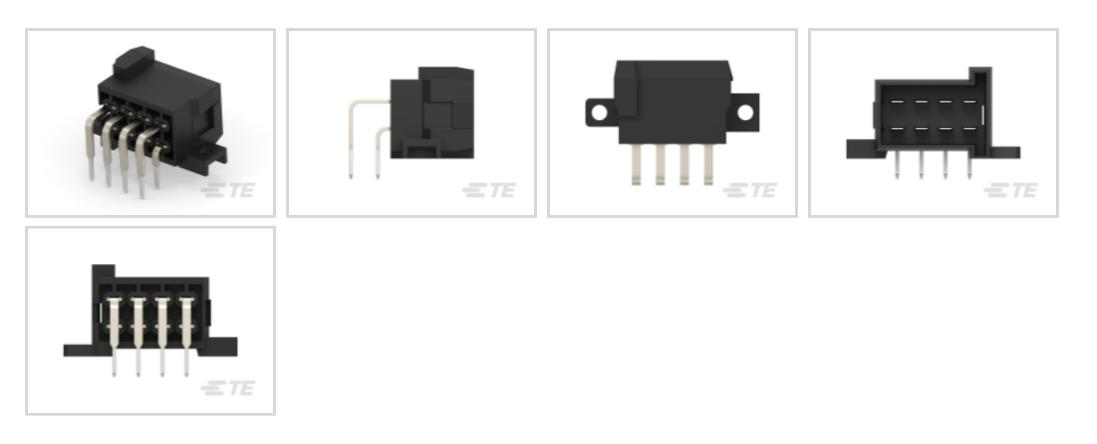


Timer Connector System

TE Internal #: 828801-3 PCB Mount Header, Horizontal, Wire-to-Board, 8 Position, .22 in [5.6 mm] Centerline, Fully Shrouded, Tin (Sn), Timer Connector System

View on TE.com >

Connectors > PCB Connectors > PCB Headers & Receptacles > LOW & MEDIUM POWER HEADER



Connector System: Wire-to-Board Number of Positions: **8**

Centerline (Pitch): 5.6 mm [.22 in]

Sealable: No

PCB Mount Orientation: Horizontal

All LOW & MEDIUM POWER HEADER (154)



Features

Product Type Features

| Hybrid Header | No |
|--|---------------------------------|
| Connector & Housing Shape | Rectangular |
| PCB Connector Assembly Type | PCB Mount Header |
| Header Type | Fully Shrouded |
| Connector System | Wire-to-Board |
| Sealable | No |
| | |
| Connector & Contact Terminates To | Printed Circuit Board |
| Connector & Contact Terminates To Configuration Features | Printed Circuit Board |
| | Printed Circuit Board |
| Configuration Features | Printed Circuit Board 1 8 |
| Configuration Features Number of Sections | 1 |

PCB Mount Header, Horizontal, Wire-to-Board, 8 Position, .22 in [5.6 mm] Centerline, Fully Shrouded, Tin (Sn), Timer Connector System



Body Features

| Primary Product Color | Black |
|---|-----------------------|
| Contact Features | |
| Contact Size | 3mm |
| Contact Type | Tab |
| Mating Tab Width | 3 mm[.118 in] |
| Mating Tab Thickness | .8 mm[.031 in] |
| Contact Mating Area Plating Material | Tin (Sn) |
| Termination Features | |
| Termination Method to Printed Circuit Board | Through Hole - Solder |
| Mechanical Attachment | |
| Mounting Holes | With |
| Mating Retention | With |
| Mating Alignment | With |
| | |
| PCB Mount Alignment | Without |
| PCB Mount Alignment PCB Mount Retention | Without With |

Housing Features

| Centerline (Pitch) | 5.6 mm[.22 in] |
|-------------------------|-------------------|
| Dimensions | |
| Connector Length | 36.1 mm[1.358 in] |
| Connector Width | 25.9 mm[1.02 in] |
| Profile Height from PCB | 19 mm[.748 in] |
| Operation/Application | |
| Shielded | No |
| Circuit Application | Signal |
| Packaging Features | |
| Packaging Quantity | 70 |
| Other | |
| Interface Number | 929504 |
| | |
| Product Compliance | |

C For support call+1 800 522 6752

PCB Mount Header, Horizontal, Wire-to-Board, 8 Position, .22 in [5.6 mm] Centerline, Fully Shrouded, Tin (Sn), Timer Connector System



For compliance documentation, visit the product page on TE.com>

| EU RoHS Directive 2011/65/EU | Compliant |
|---|---|
| EU ELV Directive 2000/53/EC | Compliant |
| China RoHS 2 Directive MIIT Order No 32, 2016 | No Restricted Materials Above Threshold |
| EU REACH Regulation (EC) No. 1907/2006 | Current ECHA Candidate List: JAN 2022 (223) Candidate List Declared Against: JAN 2022 (223) Does not contain REACH SVHC |
| Halogen Content | Low Halogen - Br, Cl, F, I < 900 ppm per homogenous material. Also BFR/CFR/PVC Free |
| Solder Process Capability | Wave solder capable to 260°C |

Product Compliance Disclaimer

This information is provided based on reasonable inquiry of our suppliers and represents our current actual knowledge based on the information they provided. This information is subject to change. The part numbers that TE has identified as EU RoHS compliant have a maximum concentration of 0.1% by weight in homogenous materials for lead, hexavalent chromium, mercury, PBB, PBDE, DBP, BBP, DEHP, DIBP, and 0.01% for cadmium, or qualify for an exemption to these limits as defined in the Annexes of Directive 2011/65/EU (RoHS2). Finished electrical and electronic equipment products will be CE marked as required by Directive 2011/65/EU. Components may not be CE marked. Additionally, the part numbers that TE has identified as EU ELV compliant have a maximum concentration of 0.1% by weight in homogenous materials for lead, hexavalent chromium, and mercury, and 0.01% for cadmium, or qualify for an exemption to these limits as defined in the Annexes of Directive 2000/53/EC (ELV). Regarding the REACH Regulation, the information TE provides on SVHC in articles for this part number is based on the latest European Chemicals Agency (ECHA) 'Guidance on

requirements for substances in articles' posted at this URL: https://echa.europa.eu/guidance-documents/guidance-onreach

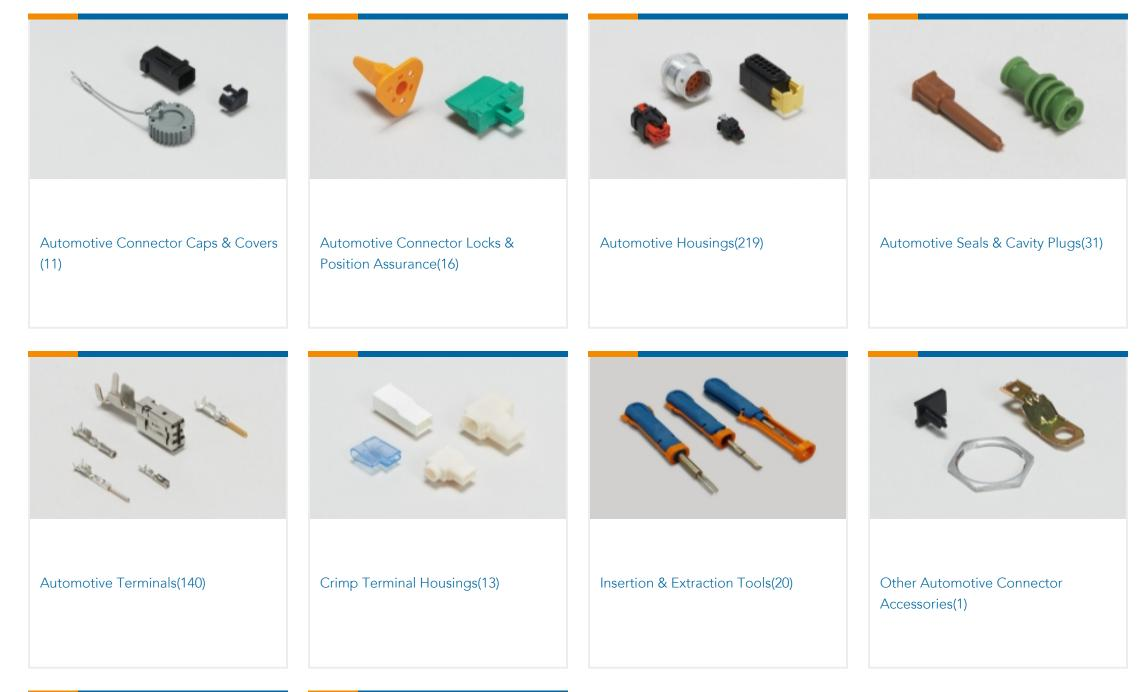
Compatible Parts





Also in the Series | Timer Connector System

PCB Mount Header, Horizontal, Wire-to-Board, 8 Position, .22 in [5.6 mm] Centerline, Fully Shrouded, Tin (Sn), Timer Connector System









PCB Headers & Receptacles(78)

Quick Disconnects(4)

Customers Also Bought



PCB Mount Header, Horizontal, Wire-to-Board, 8 Position, .22 in [5.6 mm] Centerline, Fully Shrouded, Tin (Sn), Timer Connector System





Documents

Product Drawings 2X 4P MESSERLEI 3,0

English

CAD Files

Customer View Model ENG_CVM_CVM_828801-3_E.2d_dxf.zip

English

3D PDF

3D

Customer View Model

ENG_CVM_CVM_828801-3_E.3d_igs.zip

English

Customer View Model

ENG_CVM_CVM_828801-3_E.3d_stp.zip

English

By downloading the CAD file I accept and agree to the **Terms and Conditions** of use.

Product Specifications Product Specification

English

Product Environmental Compliance

Product Compliance

English

Product Compliance

English