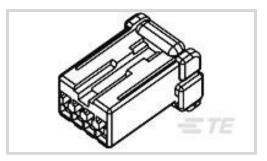
175507-2 - ACTIVE

AMP | Multilock Connector System

TE Internal #: 175507-2 Housing for Female Terminals, Wire-to-Wire, 6 Position, .098 in [2.5 mm] Centerline, Black, Signal, Multilock Connector System View on TE.com >



Connectors > Automotive Connectors > Connector Housings > MULTILOCK, CONNECTOR HOUSING



Connector & Housing Type: Housing for Female Terminals

Mating Tab Width: 1 mm [.039 in]

Connector System: Wire-to-Wire

Number of Positions: 6

Centerline (Pitch): 2.5 mm [.098 in]

All MULTILOCK, CONNECTOR HOUSING (576)

Features

Product Type Features

Connector & Housing Shape

Connector & Housing Type

Rectangular

Housing for Female Terminals

Connector System	Wire-to-Wire
Sealable	No
Hybrid Connector	No
Primary Locking Feature	Integrated in Housing
Configuration Features	
Number of Positions	6
Number of Rows	1
Electrical Characteristics	
Operating Voltage	12 VDC
Nominal Voltage Architecture	12 V
Body Features	
Cable Exit Angle	180°
Body Material	PBT
Primary Product Color	Black
Contact Features	

Housing for Female Terminals, Wire-to-Wire, 6 Position, .098 in [2.5 mm] Centerline, Black, Signal, Multilock Connector System



Contact Size	1mm
Contact Type	Receptacle
Mating Tab Width	1 mm[.039 in]
Mechanical Attachment	
Mounting Feature	Without
Terminal Position Assurance	Yes
Strain Relief	Without
Mating Alignment Type	Polarized
Mating Alignment	With
Connector Mounting Type	Cable Mount (Free-Hanging)
Housing Features	
Centerline (Pitch)	2.5 mm[.098 in]
Dimensions	
Product Width	17.1 mm[.673 in]
Product Length	21 mm[.827 in]
Product Height	12.9 mm[.508 in]

Usage Conditions

Operating Temperature (Max)	70 °C, 75 °C, 80 °C, 85 °C, 90 °C, 100 °C, 105 °C[158 °F][167 °F][176 °F][185 °F][194 °F] [212 °F][221 °F]
Operating Temperature Range	-30 – 105 °C[-22 – 221 °F]
Operation/Application	
Circuit Application	Signal
Industry Standards	
UL Flammability Rating	UL 94HB
Packaging Features	
Packaging Quantity	100
Packaging Method	Bag
Other	
Serviceable	Yes
Connector Position Assurance Capable	No

Housing for Female Terminals, Wire-to-Wire, 6 Position, .098 in [2.5 mm] Centerline, Black, Signal, Multilock Connector System



Product Compliance

For compliance documentation, visit the product page on TE.com>

EU RoHS Directive 2011/65/EU	Compliant
EU ELV Directive 2000/53/EC	Compliant
China RoHS 2 Directive MIIT Order No 32, 2016	No Restricted Materials Above Threshold
EU REACH Regulation (EC) No. 1907/2006	Current ECHA Candidate List: JAN 2022 (223) Candidate List Declared Against: JAN 2022 (223) Does not contain REACH SVHC
Halogen Content	Low Halogen - Br, Cl, F, I < 900 ppm per homogenous material. Also BFR/CFR/PVC Free
Solder Process Capability	Not applicable for solder process capability

Product Compliance Disclaimer

This information is provided based on reasonable inquiry of our suppliers and represents our current actual knowledge based on the information they provided. This information is subject to change. The part numbers that TE has identified as EU RoHS compliant have a maximum concentration of 0.1% by weight in homogenous materials for lead, hexavalent chromium, mercury, PBB, PBDE, DBP, BBP, DEHP, DIBP, and 0.01% for cadmium, or qualify for an exemption to these limits as defined in the Annexes of Directive 2011/65/EU (RoHS2). Finished electrical and electronic equipment products will be CE marked as required by Directive 2011/65/EU. Components may not be CE marked. Additionally, the part numbers that TE has identified as EU ELV compliant have a maximum concentration of 0.1% by weight in homogenous materials for lead, hexavalent chromium, and mercury, and 0.01% for cadmium, or qualify for an exemption to these limits as defined in the Annexes of Directive 2000/53/EC (ELV). Regarding the REACH Regulation, the information TE provides on SVHC in articles for this part number is based on the latest European Chemicals Agency (ECHA) 'Guidance on requirements for substances in articles' posted at this URL: https://echa.europa.eu/guidance-documents/guidance-on-reach

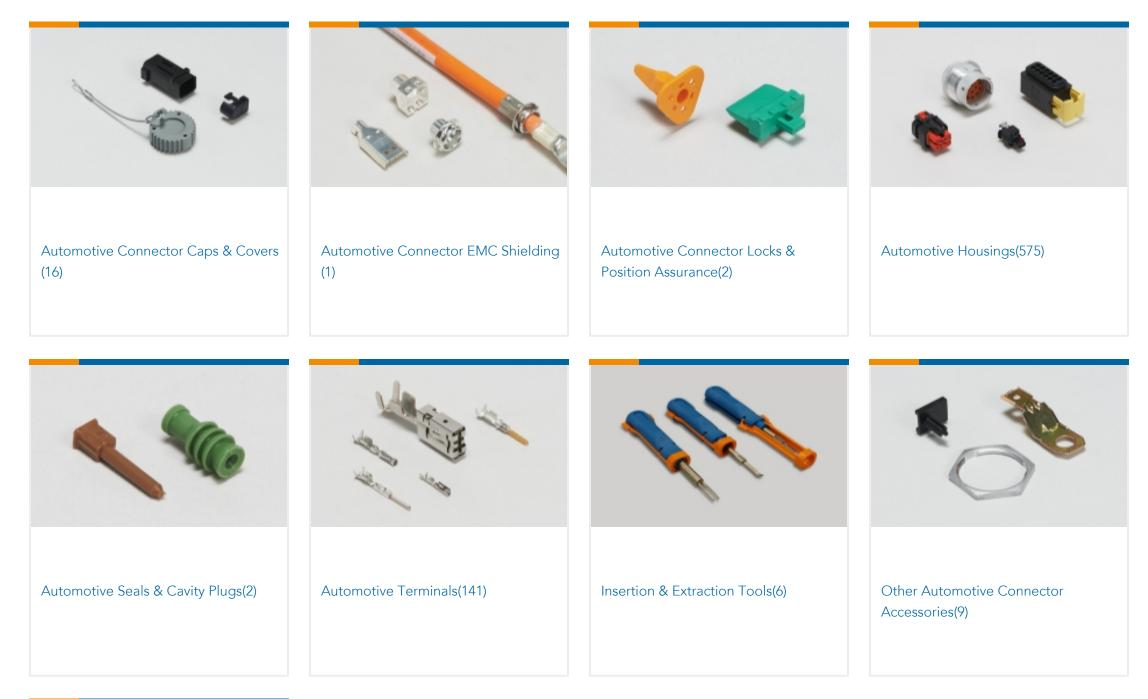
Compatible Parts



Also in the Series | Multilock Connector System

Housing for Female Terminals, Wire-to-Wire, 6 Position, .098 in [2.5 mm] Centerline, Black, Signal, Multilock Connector System

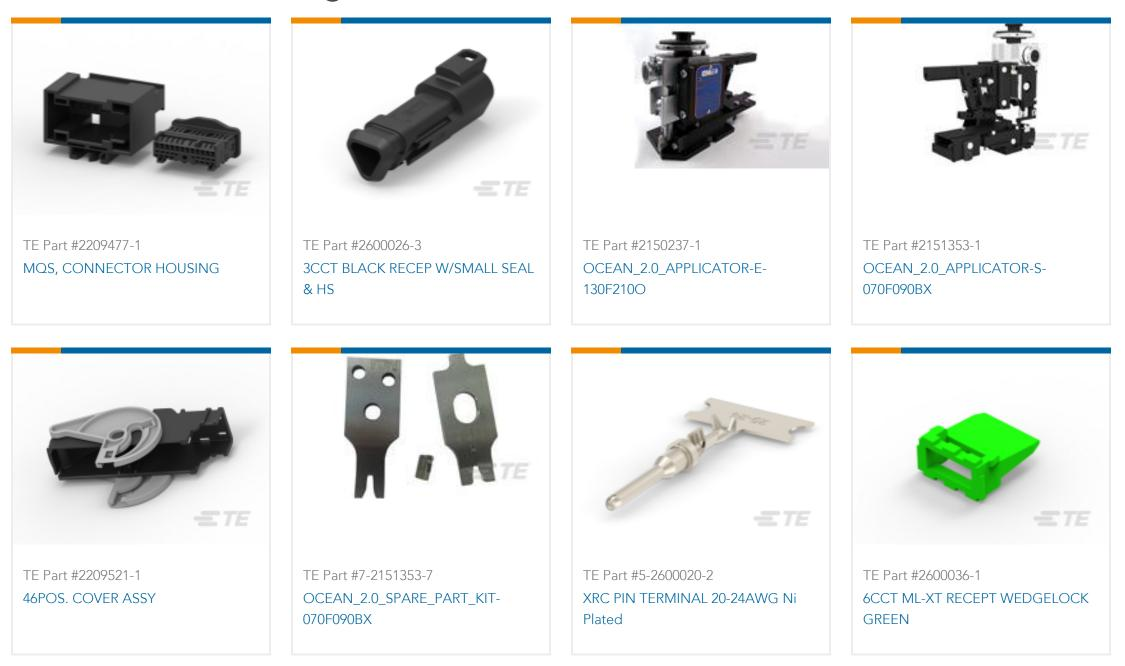






PCB Headers & Receptacles(129)

Customers Also Bought



Documents

Housing for Female Terminals, Wire-to-Wire, 6 Position, .098 in [2.5 mm] Centerline, Black, Signal, Multilock Connector System



Product Drawings 040 MULTI-LOCK I/O PLUG HSG 6P

Japanese

CAD Files

Customer View Model ENG_CVM_CVM_175507-2_C.2d_dxf.zip

English

3D PDF 3D

Customer View Model ENG_CVM_CVM_175507-2_C.3d_igs.zip

English

Customer View Model

ENG_CVM_CVM_175507-2_C.3d_stp.zip

English

By downloading the CAD file I accept and agree to the Terms and Conditions of use

Datasheets & Catalog Pages MULTILOCK Connector System

English

Product Specifications Product Specification

English

.040 SERIES MULTI LOCK I/O CONNECTOR (NON INERTIA TYPE)

English

.040 SERIES MULTI LOCK I/O CONNECTOR (NON INERTIA TYPE)

Japanese

Product Specification

Japanese

Product Environmental Compliance

Product Compliance

English

Product Compliance

English

Instruction Sheets Instruction Sheet (non U.S.) English

040 SERIES MULTI-LOCK CONNECTOR

English